

Table of Contents As of and For the Year Ended December 31, 2022

	Exhibit	Schedule	Page
Independent Auditor's Report	-	-	1 - 3
Basic Financial Statements:			
Statement of Net Position	Α	2	5
Statement of Activities	В	_	6
Governmental Fund Balance Sheet	C	_	7
Reconciliation of the Governmental Fund Balance Sheet	C		,
to the Government-Wide Statement of Net Position	D	<u>-</u>	8
Statement of Governmental Fund Revenues, Expenditures,	Ъ		O
Change in Fund Balance	Е	<u>_</u>	9
Reconciliation of the Statement of Governmental Fund	L		,
Revenues, Expenditures, and Change in Fund Balance			
to the Government-Wide Statement of Activities	F	<u>_</u>	10
Notes to Financial Statements		_	11 - 28
Notes to Phancial Statements		-	11 - 20
Required Supplemental Information:			
Budgetary Comparison Schedule - General Fund	-	1	30
Schedule of the District's Proportionate Share of the			
Net Pension Liability	-	2	31
Schedule of the District's Contributions	-	3	32
Other Supplemental Information:			
Schedule of Compensation, Benefits and Other Payments	-	4	34
to Agency Head			
Other Independent Auditor's Report and			
Findings, Recommendations, and Responses:			
Independent Auditor's Report on Internal Control over			
Financial Reporting and on Compliance and Other Matters			
Based on an Audit of Financial Statements Performed in			
Accordance with Government Auditing Standards	-	-	36 - 37
Schedule of Findings, Recommendations, and Responses	-	140	38 - 40
Summary Schedule of Prior Audit Findings	-	-	41

Dennis E. James, CPA Lyle E. Lambert, CPA Paul M. Riggs, Jr., CPA J. Bryan Ehricht, CPA Megan E. Lynch, CPA B. Jacob Steib, CPA





Independent Auditor's Report

To the Members of the Board of Commissioners of Livingston Parish Fire Protection District No. 4 Walker, Louisiana

Report on the Financial Statements

Opinions

We have audited the accompanying financial statements of the governmental activities and the general fund of the Livingston Parish Fire Protection District No. 4 (the "District"), a component unit of Livingston Parish Government, as of and for the year ended December 31, 2022, and the related notes to the financial statements, which collectively comprise the District's basic financial statements as listed in the table of contents.

In our opinion, the financial statements referred to above present fairly, in all material respects, the respective financial position of the governmental activities and the general fund of the District, as of December 31, 2022, and the respective changes in financial position for the year then ended in accordance with accounting principles generally accepted in the United States of America.

Basis for Opinion

We conducted our audits in accordance with auditing standards generally accepted in the United States of America and standards applicable to financial audits contained in *Government Auditing Standards*, issued by the Comptroller General of the United States. Our responsibilities under those standards are further described in the Auditor's Responsibilities for the Audit of the Financial Statements section of our report. We are required to be independent of the District and to meet our other ethical responsibilities, in accordance with the relevant ethical requirements relating to our audit. We believe that the audit evidence we have obtained is sufficient and appropriate to provide a basis for our audit opinion.

Responsibilities of Management for the Financial Statements

Management is responsible for the preparation and fair presentation of these financial statements in accordance with accounting principles generally accepted in the United States of America and for the design, implementation, and maintenance of internal control relevant to the preparation and fair presentation of financial statements that are free from material misstatement, whether due to fraud or error.

In preparing the financial statements, management is required to evaluate whether there are conditions or events, considered in the aggregate, that raise substantial doubt about the District's ability to continue as a going concern for twelve months beyond the financial statement date, including any currently known information that may raise substantial doubt shortly thereafter.

Auditor's Responsibility for the Audit of the Financial Statements

Our objectives are to obtain reasonable assurance about whether the financial statements as a whole are free from material misstatement, whether due to fraud or error, and to issue an auditor's report that includes our opinions. Reasonable assurance is a high level of assurance but is not absolute assurance and therefore is not a guarantee that an audit conducted in accordance with generally accepted auditing standards and *Government Auditing Standards* will always detect a material misstatement when it exists. The risk of not detecting a material misstatement resulting from fraud is higher than for one resulting from error, as fraud may involve collusion, forgery, intentional omissions, misrepresentations, or the override of internal control. Misstatements are considered material if there is a substantial likelihood that, individually or in the aggregate, they would influence the judgment made by a reasonable user based on the financial statements.

In performing an audit in accordance with generally accepted auditing standards and *Government Auditing Standards*, we:

- Exercise professional judgment and maintain professional skepticism throughout the audit.
- Identify and assess the risks of material misstatement of the financial statements, whether due to fraud or error, and design and perform audit procedures responsive to those risks. Such procedures include examining, on a test basis, evidence regarding the amounts and disclosures in the financial statements.
- Obtain an understanding of internal control relevant to the audit in order to design audit procedures that are
 appropriate in the circumstances, but not for the purpose of expressing an opinion on the effectiveness of the
 District's internal control. Accordingly, no such opinion is expressed.
- Evaluate the appropriateness of accounting policies used and the reasonableness of significant accounting estimates made by management, as well as evaluate the overall presentation of the financial statements.
- Conclude whether, in our judgment, there are conditions or events, considered in the aggregate, that raise substantial doubt about the District's ability to continue as a going concern for a reasonable period of time.

We are required to communicate with those charged with governance regarding, among other matters, the planned scope and timing of the audit, significant audit findings, and certain internal control-related matters that we identified during the audit.

Required Supplementary Information

Accounting principles generally accepted in the United States of America require that budgetary comparison schedule, the schedule of the District's proportionate share of the net pension liability, and the schedule of the District's contributions found on pages 30 through 32 be presented to supplement the basic financial statements. Such information is the responsibility of management and, although not a part of the basic financial statements, is required by the Governmental Accounting Standards Board, who considers it to be an essential part of financial reporting for placing the basic financial statements in an appropriate operational, economic, or historical context. We have applied certain limited procedures to the required supplementary information in accordance with auditing standards generally accepted in the United States of America, which consisted of inquiries of management about the methods of preparing the information and comparing the information for consistency with management's responses to our inquiries, the basic financial statements, and other knowledge we obtained during our audit of the basic financial statements. We do not express an opinion or provide any assurance on the information because the limited procedures do not provide us with sufficient evidence to express an opinion or provide any assurance.

Management has omitted the management's discussion and analysis that accounting principles generally accepted in the United States of America require to be presented to supplement the basic financial statements. Such missing information, although not a part of the basic financial statements, is required by the Governmental Accounting Livingston Parish Fire Protection District No. 4 June 15, 2023

Standards Board, who considers it to be an essential part of financial reporting for placing the basic financial statements in appropriate operational, economic, or historical context. Our opinion on the basic financial statements is not affected by this missing information.

Supplementary Information

Our audit was conducted for the purpose of forming opinions on the financial statements that collectively comprise the District's basic financial statements. The accompanying schedule of compensation, benefits, and other payments to agency head is presented for purposes of additional analysis and is not a required part of the basic financial statements. Such information is the responsibility of management and was derived from and relates directly to the underlying accounting and other records used to prepare the basic financial statements. The information has been subjected to the auditing procedures applied in the audit of the basic financial statements and certain additional procedures, including comparing and reconciling such information directly to the underlying accounting and other records used to prepare the basic financial statements or to the basic financial statements themselves, and other additional procedures in accordance with auditing standards generally accepted in the United States of America. In our opinion, the schedule of compensation, benefits, and other payments to agency head is fairly stated, in all material respects, in relation to the basic financial statements as a whole.

Other Reporting Required by Government Auditing Standards

In accordance with *Government Auditing Standards*, we have also issued our report, dated June 15, 2023, on our consideration of the District's internal control over financial reporting and on our tests of its compliance with certain provisions of laws, regulations, contracts, and grant agreements and other matters. The purpose of that report is solely to describe the scope of our testing of internal control over financial reporting and compliance and the results of that testing, and not to provide an opinion on the effectiveness of the District's internal control over financial reporting or on compliance. That report is an integral part of an audit performed in accordance with *Government Auditing Standards* in considering the District's internal control over financial reporting and compliance.

James, hambert Riggs

James Lambert Riggs & Associates, Inc. Hammond, Louisiana

June 15, 2023

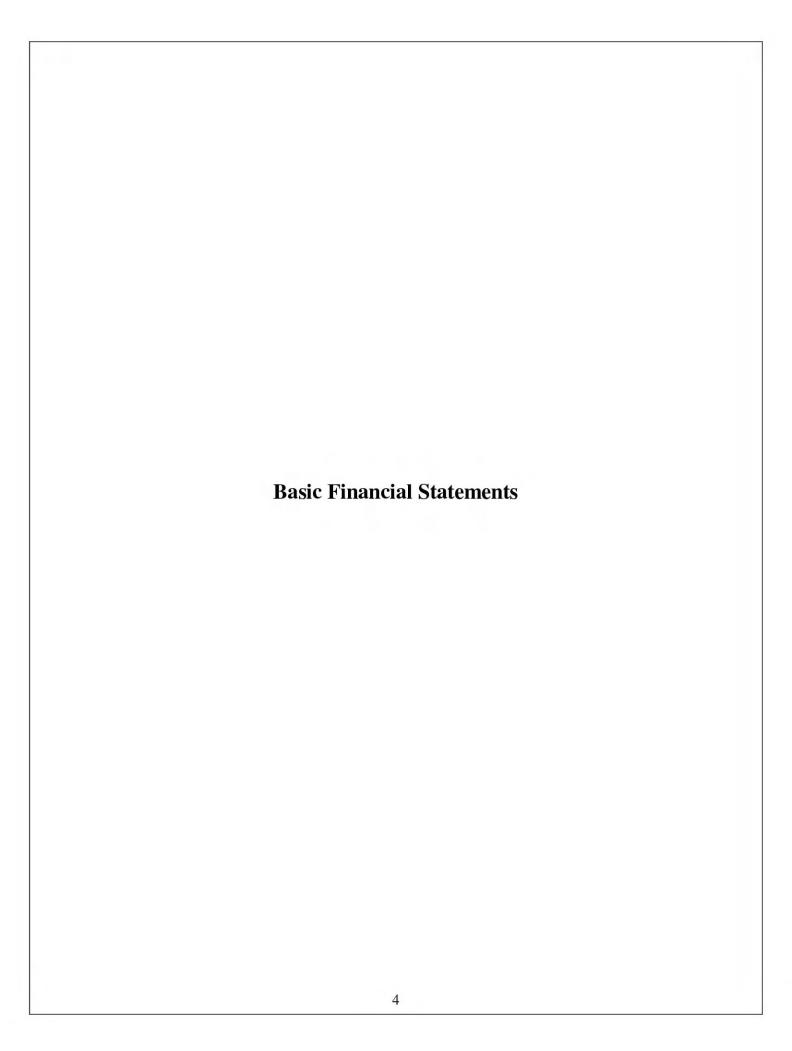


Exhibit A

Livingston Parish Fire Protection District No. 4 Walker, Louisiana

Statement of Net Position For the Year Ended December 31, 2022

		overnmental Activities
Assets		
Cash and Cash Equivalents	\$	4,924,713
Investments	Ψ	1,618,866
Taxes Receivable, Net		6,901,566
User Fee Receivable, Net		861,942
State Revenue Sharing Receivable		55,603
Other Receivables		112
Prepaid Insurance		54,384
Capital Assets Not Depreciated:		54,564
Land		863,436
Construction In Progress		310,901
Capital Assets Being Depreciated, Net		4,615,243
Right of Use Assets, Net of Accumulated Amortization		47,184
Total Assets	\$	20,253,950
Deferred Outflows of Resources		
Differences Between Expected and Actual Experience	\$	18,774
Changes in Assumptions		259,014
Changes in Proportion and Differences Between Contributions		,
and Proportionate Share of Contributions		672,428
Net Difference Between Projected and Actual Earnings on		0.2,.20
Pension Plan Investments		711,562
Contributions Subsequent to the Measurement Date		207,116
Total Deferred Outflows of Resources	\$	1,868,894
Total Deletrea dualons of resources	Ψ	1,000,071
Liabilities		
Accounts Payable and Accrued Liabilities	\$	655,146
Capital Lease Obligation - Current		18,840
Bonds Payable - Current		365,000
Capital Lease Obligation - Non-Current		28,603
Bonds Payable - Non-Current		4,785,000
Net Pension Liability		3,141,189
Total Liabilities	\$	8,993,778
Deferred Inflows of Resources		
Net Difference Between Projected and Actual Earnings on		
Pension Plan Investments	\$	-
Differences Between Expected and Actual Experience		148,059
Changes in Proportion and Differences Between Contributions and Proportionate Share of Contributions		789
Total Deferred Inflows of Resources	\$	148,848
Net Position	th.	(20, 221
Net Investment in Capital Assets	\$	639,321
Unrestricted		12,340,897
Total Net Position	\$	12,980,218

Exhibit B

Statement of Activities
For the Year Ended December 31, 2022

	Governmental Activities
Expenses:	· ·
Public Safety - Fire Protection:	
Salaries & Related Benefits	\$ 2,766,755
Amortization	7,796
Depreciation	530,048
Insurance	691,941
Collection Fees	417,929
Repairs & Maintenance	348,510
Fuel & Oil	119,638
Professional Fees	126,229
Supplies	91,845
Utilities	129,181
Bad Debts	,
Telephone	37,305
Maintenance Contracts	29,823
Miscellaneous	99,489
Office Supplies & Postage	10,924
Training	19,888
Bond Issuance Cost	145,477
Dues & Subscriptions	10,287
Interest on Debt Service	40,191
Total Program Expenses	5,623,256
Program Revenues:	
Operating Grants	-
Total Program Revenues	
Net Program (Expense) / Revenue	(5,623,256)
General Revenues:	
Ad Valorem Taxes	6,937,691
User Fees	876,613
Fire Insurance Rebate	399,294
State Revenue Sharing	164,754
On Behalf Payments - State Supplemental Pay	124,134
FEMA Reimbursement	104,034
Gain / (Loss) on Dispostion of Assets	(3,745
Other Revenues	112,236
Contributions from Non-Employer Contributing Entities	126,808
Total General Revenues	8,841,819
Change in Net Position	3,218,563
Net Position - Beginning of Year	9,761,655
Net Position - End of Year	\$ 12,980,218

Exhibit C

Governmental Fund Balance Sheet December 31, 2022

	General Fund
Assets	
Cash and Cash Equivalents	\$ 4,924,713
Investments	1,618,866
Taxes Receivable, Net	6,901,566
User Fee Receivable, Net	861,942
State Revenue Sharing Receivable	55,600
Other Receivables	112
Total Assets	\$ 14,362,802
Liabilities and Fund Balance	
Liabilities:	
Accounts Payable	\$ 588,589
Accrued Liabilities	26,922
Total Liabilities	615,512
Fund Balance:	
Unassigned	13,747,290
Total Fund Balance	13,747,290
Total Liabilities and Fund Balance	\$ 14,362,800

Exhibit D

Reconciliation of the Governmental Fund Balance Sheet to the Government-Wide Statement of Net Position

December 31, 2022

Total Governmental Fund Balance (Exhibit
--

\$ 13,747,290

Amounts reported for governmental activities in the statement of net position are different because:

Prepaid insurance is not available to pay for current-period expenditures and, therefore, is not reported in the funds.

54,384

In the statement of net position, interest is accrued on outstanding debt, whereas in governmental funds, an interest expenditures is reported when due.

(39,634)

Governmental Capital Assets, Net of Depreciation at December 31, 2022 Governmental Right of Use Assets, Net of Amortization at December 31, 2022 5,789,580 47,184

(148,848)

Long-term liabilities are not due and payable in the current period, and therefore, are not reported in the governmental funds:

Current (Short-Term) Obligations:

Deferred Inflows of Resources

Lease Obligations (18,840)

Revenue Bonds (365,000)

Non-Current (Long-Term) Obligations:

Lease Obligations (28,603)

Revenue Bonds (4,785,000)

In accordance with Governmental Accounting Standards Board Statement No. 68, the net pension liability related to pension plans, deferred outflows of resources, and deferred inflows of resources are not recorded in the governmental funds.

Net Pension Liability (3,141,189)
Deferred Outflows of Resources 1,868,894

Net Position of Governmental Activities (Exhibit A) \$ 12,980,218

Exhibit E

Statement of Governmental Fund Revenues, Expenditures, and Changes in Fund Balance For the Year Ended December 31, 2022

Revenues 5,093,093 Ad Valorem Taxes 8,093,094 Fire Insurance Rebate 390,294 State Revenue Sharing 164,754 On Behalf Payments - State Supplemental Pay 124,134 Interest 45,620 Other Revenues 111,1974 Total Revenues 8,660,080 Expenditures		General Fund
User Fees 376,613 Fire Insurance Rebate 399,294 State Revenue Sharing 164,754 On Behalf Payments - State Supplemental Pay 124,134 Interest 45,620 Other Revenues 111,974 Total Revenues 8,660,080 Expeditures: Public Safety - Fire Protection: Salaries & Related Benefits 2,394,957 Insurance 417,929 Repairs & Maintenance 417,929 Repairs & Maintenance 348,510 Full & Oil 91,845 Utilities 126,229 Supplies 128,229 Supplies 129,181 Telephone 37,305 Maintenance Contracts 29,823 Office Supplies & Postage 10,924 Training 19,888 Dues & Subscriptions 10,287 Miscellaneous 99,489 Capital Outlay 417,055 Bond Issuance Cost 145,475 Debt Service: 7537 Principal	Revenues:	0 1
Fire Insurance Rebate 399.294 State Revenue Sharing 164,754 On Behalf Payments - State Supplemental Pay 124,134 Interest 45,620 Other Revenues 8660,080 Expenditures: Expenditures: Public Safety - Fire Protections: Salaries & Related Benefits 2,394,957 Insurance 698,954 Collection Fees 417,292 Repairs & Maintenance 348,510 Foul & Oil 119,638 Professional Fees 126,229 Supplies 19,485 Utilities 129,181 Telephone 37,305 Maintenance Contracts 29,823 Office Supplies & Postage 10,924 Training 19,848 Dues & Subscriptions 10,287 Miscellaneous 99,489 Capital Outlay 47,055 Bond Issuance Cost 145,477 Debt Service: 35,54 Principal 5,57 Total Expenditures	Ad Valorem Taxes	\$ 6,937,691
State Revenue Sharing 164,754 On Behalf Payments - State Supplemental Pay 124,134 Interest 45,620 Other Revenues 111,974 Total Revenues 8,660,080 Expenditures: *** Public Safety - Fire Protection: *** Salaries & Related Benefits 2,394,957 Insurance 698,954 Collection Fees 417,929 Repairs & Maintenance 348,510 Fuel & Oil 119,638 Professional Fees 126,229 Supplies 91,845 Utilities 129,181 Telephone 37,305 Maintenance Contracts 29,823 Office Supplies & Postage 10,287 Training 19,888 Dues & Subscriptions 10,287 Miscellaneous 99,489 Capital Outlay 417,055 Bond Issuance Cost 145,477 Debt Service: 25,25 Principal 7,537 Interest 5,10,505 Excess	User Fees	876,613
On Behalf Payments - State Supplemental Pay Interest 124,134 Interest 45,620 Other Revenues 111,974 Total Revenues 8,660,080 Expenditures: Public Safety - Fire Protection: Salaries & Related Benefits 2,394,957 Insurance 698,954 Collection Fees 417,929 Repairs & Maintenance 348,510 Insurance 119,638 Insurance 119,638 Insurance 126,229 Repairs & Maintenance 126,229 Supplies Insurance 126,229 Supplies Insurance 126,229 Supplies Insurance Contracts 129,181 Insurance Insurance Contracts 129,181 Insurance Insurance Contracts 129,181 Insurance Contracts <th>Fire Insurance Rebate</th> <th>399,294</th>	Fire Insurance Rebate	399,294
On Behalf Payments - State Supplemental Pay Interest 124,134 Interest 45,620 Other Revenues 111,974 Total Revenues 8,660,080 Expenditures: Public Safety - Fire Protection: Salaries & Related Benefits 2,394,957 Insurance 698,954 Collection Fees 417,929 Repairs & Maintenance 348,510 Insurance 119,638 Insurance 119,638 Insurance 126,229 Repairs & Maintenance 126,229 Supplies Insurance 126,229 Supplies Insurance 126,229 Supplies Insurance Contracts 129,181 Insurance Insurance Contracts 129,181 Insurance Insurance Contracts 129,181 Insurance Contracts <td>State Revenue Sharing</td> <td>164,754</td>	State Revenue Sharing	164,754
Interest Other Revenues 45,620 Other Revenues Total Revenues 8660,080 Expenditures Public Safety - Fire Protection: 2,394,957 Insurance Collection Fees 417,929 Ag,521 Ag,521 Ag,521 Ag,521 Ag,521 Ag,521 Ag,522 Ag,523 Ag,522 Ag,523 A		124,134
Other Revenues 111,974 Total Revenues 8,660,080 Expenditures: Public Safety - Fire Protection: Public Safety - Fire Protection: 2,394,957 Salaries & Related Benefits 2,394,957 Collection Fees 417,929 Repairs & Maintenance 348,510 Fuel & Oil 119,638 Professional Fees 120,229 Supplies 91,845 Utilities 129,181 Telephone 37,305 Maintenance Contracts 29,823 Office Supplies & Postage 19,244 Training 19,888 Dues & Subscriptions 10,287 Miscellaneous 99,489 Capital Outlay 417,055 Bond Issuance Cost 19,244 Total Expenditures 5,57 Total Expenditures 5,105,805 Excess of Revenues over Expenditures 5,105,805 Excess of Revenues over Expenditures 5,150,000 Sale of Capital Assets 3,750 Flood Insurance Reimbursements 105,034		
Total Revenues 8,660,080 Expenditures: Public Safety - Fire Protection: Salaries & Related Benefits 2,394,957 Insurance 698,954 Collection Fees 417,929 Repairs & Maintenance 348,510 Fuel & Oil 119,638 Professional Fees 126,229 Supplies 91,845 Utilities 29,823 Office Supplies & Postage 19,845 Utilities 29,823 Office Supplies & Postage 10,924 Training 19,848 Dues & Subscriptions 10,287 Miscellaneous 99,489 Capital Outlay 417,055 Bond Issuance Cost 10,287 Det Service: 7537 Principal 7,537 Interest 5,57 Total Expenditures 5,105,085 Excess of Revenues over Expenditures 5,150,000 Sale of Capital Assets 3,750 Flood Insurance Reimbursements 105,034		
Public Safety - Fire Protection: 2,394,957 Salaries & Related Benefits 2,394,957 Insurance 698,954 Collection Fees 417,929 Repairs & Maintenance 348,510 Fuel & Oil 119,638 Professional Fees 126,229 Supplies 91,845 Utilities 129,181 Telephone 37,305 Maintenance Contracts 29,823 Office Supplies & Postage 10,924 Training 19,888 Dues & Subscriptions 10,287 Miscellaneous 99,489 Capital Outlay 417,055 Bond Issuance Cost 145,477 Det Service: 97 Principal 7,537 Interest 557 Total Expenditures 5,105,585 Excess of Revenues over Expenditures 5,105,685 Excess of Revenues over Expenditures 3,554,495 Other Financing Sources Proceeds from Bond Issuance 5,150,000 Selo Gapital Assets 3,750	Total Revenues	-
Public Safety - Fire Protection: 3,394,957 Salaries & Related Benefits 2,394,957 Insurance 698,954 Collection Fees 417,929 Repairs & Maintenance 348,510 Fuel & Oil 119,638 Professional Fees 126,229 Supplies 91,845 Utilities 129,181 Telephone 37,305 Maintenance Contracts 29,823 Office Supplies & Postage 10,924 Training 19,888 Dues & Subscriptions 10,287 Miscellaneous 99,489 Capital Outlay 417,055 Bond Issuance Cost 145,477 Dets Service: 97 Principal 7,537 Interest 557 Total Expenditures 5,105,585 Excess of Revenues over Expenditures 5,105,585 Excess of Revenues over Expenditures 3,554,495 Other Financing Sources Proceeds from Bond Issuance 5,150,000 Sel of Capital Assets 3,750 </td <td>Expenditures:</td> <td></td>	Expenditures:	
Salaries & Related Benefits 2,394,957 Insurance 698,954 Collection Fees 417,929 Repairs & Maintenance 348,510 Fuel & Oil 119,638 Professional Fees 126,229 Supplies 91,845 Utilities 129,181 Telephone 37,305 Maintenance Contracts 29,823 Office Supplies & Postage 10,924 Training 19,888 Dues & Subscriptions 10,287 Miscellaneous 99,489 Capital Outlay 417,055 Bond Issuance Cost 145,477 Debt Service: 9rincipal 7,537 Interest 5,105,585 Excess of Revenues over Expenditures 5,105,885 Excess of Revenues over Expenditures 5,150,000 Sale of Capital Assets 3,750 Flood Insurance Reimbursements 105,034 Total Other Financing Sources 5,258,784 Net Change in Fund Balance 8,813,279 Fund Balance - Beginning of the Year 4,934,011		
Insurance 698,954 Collection Fees 417,929 Repairs & Maintenance 348,510 Fuel & Oil 119,638 Professional Fees 126,229 Supplies 91,845 Utilities 129,181 Telephone 37,305 Maintenance Contracts 29,823 Office Supplies & Postage 10,924 Training 19,888 Dues & Subscriptions 10,287 Miscellaneous 99,489 Capital Outlay 417,055 Bond Issuance Cost 145,477 Debt Service: 17,537 Principal 7,537 Interest 5,105,585 Excess of Revenues over Expenditures 5,105,585 Excess of Revenues over Expenditures 3,554,495 Other Financing Sources 3,750 Proceeds from Bond Issuance 5,150,000 Sale of Capital Assets 3,750 Flood Insurance Reimbursements 105,034 Total Other Financing Sources 5,258,784 Net Change in Fund Balance<		2,394,957
Collection Fees 417,929 Repairs & Maintenance 348,510 Fuel & Oil 119,638 Professional Fees 126,229 Supplies 91,845 Utilities 129,181 Telephone 37,305 Maintenance Contracts 29,823 Office Supplies & Postage 10,924 Training 19,888 Dues & Subscriptions 10,287 Miscellaneous 99,489 Capital Outlay 417,055 Bond Issuance Cost 145,477 Debt Service: *** Principal 7,537 Interest 5,105,585 Excess of Revenues over Expenditures 5,105,585 Excess of Revenues over Expenditures \$,515,000 Sale of Capital Assets 3,750 Flood Insurance Reimbursements 105,004 Total Other Financing Sources \$,258,784 Net Change in Fund Balance 8,813,279 Fund Balance - Beginning of the Year 4,934,011		
Repairs & Maintenance 348,510 Fuel & Oil 119,638 Professional Fees 126,229 Supplies 91,845 Utilities 129,181 Telephone 37,305 Maintenance Contracts 29,823 Office Supplies & Postage 10,924 Training 19,888 Dues & Subscriptions 10,287 Miscellaneous 99,489 Capital Outlay 417,055 Bond Issuance Cost 145,477 Debt Service: 7,537 Principal 7,537 Interest 5,57 Total Expenditures 5,105,585 Excess of Revenues over Expenditures 5,105,585 Excess of Revenues over Expenditures 3,554,495 Other Financing Sources: Proceeds from Bond Issuance 5,150,000 Sale of Capital Assets 3,750 Flood Insurance Reimbursements 105,034 Total Other Financing Sources 5,258,784 Net Change in Fund Balance 8,813,279 Fund Balance - Beginning of the Year 4,934,011		
Fuel & Oil 119,638 Professional Fees 126,229 Supplies 91,845 Utilities 129,181 Telephone 37,305 Maintenance Contracts 29,823 Office Supplies & Postage 10,924 Training 19,888 Dues & Subscriptions 10,287 Miscellaneous 99,489 Capital Outlay 417,055 Bond Issuance Cost 145,477 Debt Service: 7537 Principal 7,537 Interest 557 Total Expenditures 5,105,585 Excess of Revenues over Expenditures 5,105,585 Excess of Revenues over Expenditures 5,150,000 Sale of Capital Assets 3,750 Flood Insurance Reimbursements 105,034 Total Other Financing Sources 5,258,784 Net Change in Fund Balance 8,813,279 Fund Balance - Beginning of the Year 4,934,011		
Professional Fees 126,229 Supplies 91,845 Utilities 129,181 Telephone 37,305 Maintenance Contracts 29,823 Office Supplies & Postage 10,924 Training 19,888 Dues & Subscriptions 10,287 Miscellaneous 99,489 Capital Outlay 417,055 Bond Issuance Cost 145,477 Debt Service: Principal Principal 7,537 Interest 557 Total Expenditures 5,105,585 Excess of Revenues over Expenditures 3,554,495 Other Financing Sources: Proceeds from Bond Issuance Proceeds from Bond Issuance 5,150,000 Sale of Capital Assets 3,750 Flood Insurance Reimbursements 105,034 Total Other Financing Sources 5,258,784 Net Change in Fund Balance 8,813,279 Fund Balance - Beginning of the Year 4,934,011		
Supplies 91,845 Utilities 129,181 Telephone 37,305 Maintenance Contracts 29,823 Office Supplies & Postage 10,924 Training 19,888 Dues & Subscriptions 10,287 Miscellaneous 99,489 Capital Outlay 417,055 Bond Issuance Cost 145,477 Debt Service: 7,537 Principal 7,537 Interest 557 Total Expenditures 5,105,585 Excess of Revenues over Expenditures 3,554,495 Other Financing Sources: 7 Proceeds from Bond Issuance 5,150,000 Sale of Capital Assets 3,750 Flood Insurance Reimbursements 105,034 Total Other Financing Sources 5,258,784 Net Change in Fund Balance 8,813,279 Fund Balance - Beginning of the Year 4,934,011		
Utilities 129,181 Telephone 37,305 Maintenance Contracts 29,823 Office Supplies & Postage 10,924 Training 19,888 Dues & Subscriptions 10,287 Miscellaneous 99,489 Capital Outlay 417,055 Bond Issuance Cost 145,477 Debt Service: Principal Principal 7,537 Interest 557 Total Expenditures 5,105,585 Excess of Revenues over Expenditures 3,554,495 Other Financing Sources: 5,150,000 Sale of Capital Assets 3,750 Flood Insurance Reimbursements 105,034 Total Other Financing Sources 5,258,784 Net Change in Fund Balance 8,813,279 Fund Balance - Beginning of the Year 4,934,011		
Telephone 37,305 Maintenance Contracts 29,823 Office Supplies & Postage 10,924 Training 19,888 Dues & Subscriptions 10,287 Miscellaneous 99,489 Capital Outlay 417,055 Bond Issuance Cost 145,477 Debt Service: *** Principal 7,537 Interest 557 Total Expenditures 5,105,585 Excess of Revenues over Expenditures 3,554,495 Other Financing Sources: *** Proceeds from Bond Issuance 5,150,000 Sale of Capital Assets 3,750 Flood Insurance Reimbursements 105,034 Total Other Financing Sources \$5,258,784 Net Change in Fund Balance 8,813,279 Fund Balance - Beginning of the Year 4,934,011		
Maintenance Contracts 29,823 Office Supplies & Postage 10,924 Training 19,888 Dues & Subscriptions 10,287 Miscellaneous 99,489 Capital Outlay 417,055 Bond Issuance Cost 145,477 Debt Service: *** Principal 7,537 Interest 5,105,585 Excess of Revenues over Expenditures 5,105,585 Excess of Revenues over Expenditures 3,554,495 Other Financing Sources: Proceeds from Bond Issuance 5,150,000 Sale of Capital Assets 3,750 Flood Insurance Reimbursements 105,034 Total Other Financing Sources 5,258,784 Net Change in Fund Balance 8,813,279 Fund Balance - Beginning of the Year 4,934,011		
Office Supplies & Postage 10,924 Training 19,888 Dues & Subscriptions 10,287 Miscellaneous 99,489 Capital Outlay 417,055 Bond Issuance Cost 145,477 Debt Service: *** Principal 7,537 Interest 557 Total Expenditures 5,105,585 Excess of Revenues over Expenditures 3,554,495 Other Financing Sources: *** Proceeds from Bond Issuance 5,150,000 Sale of Capital Assets 3,750 Flood Insurance Reimbursements 105,034 Total Other Financing Sources 5,258,784 Net Change in Fund Balance 8,813,279 Fund Balance - Beginning of the Year 4,934,011		
Training 19,888 Dues & Subscriptions 10,287 Miscellaneous 99,489 Capital Outlay 417,055 Bond Issuance Cost 145,477 Debt Service: *** Principal 7,537 Interest 5,57 Total Expenditures 5,105,585 Excess of Revenues over Expenditures 3,554,495 Other Financing Sources: *** Proceeds from Bond Issuance 5,150,000 Sale of Capital Assets 3,750 Flood Insurance Reimbursements 105,034 Total Other Financing Sources 5,258,784 Net Change in Fund Balance 8,813,279 Fund Balance - Beginning of the Year 4,934,011		
Dues & Subscriptions 10,287 Miscellaneous 99,489 Capital Outlay 417,055 Bond Issuance Cost 145,477 Debt Service: **** Principal 7,537 Interest 557 Total Expenditures 5,105,585 Excess of Revenues over Expenditures 3,554,495 Other Financing Sources: Proceeds from Bond Issuance 5,150,000 Sale of Capital Assets 3,750 Flood Insurance Reimbursements 105,034 Total Other Financing Sources 5,258,784 Net Change in Fund Balance 8,813,279 Fund Balance - Beginning of the Year 4,934,011		
Miscellaneous 99,489 Capital Outlay 417,055 Bond Issuance Cost 145,477 Debt Service: 7,537 Principal 7,537 Interest 5,57 Total Expenditures 5,105,585 Excess of Revenues over Expenditures 3,554,495 Other Financing Sources: 5,150,000 Sale of Capital Assets 3,750 Flood Insurance Reimbursements 105,034 Total Other Financing Sources 5,258,784 Net Change in Fund Balance 8,813,279 Fund Balance - Beginning of the Year 4,934,011		
Capital Outlay 417,055 Bond Issuance Cost 145,477 Debt Service: 7,537 Principal 7,537 Interest 557 Total Expenditures 5,105,585 Excess of Revenues over Expenditures 3,554,495 Other Financing Sources: Proceeds from Bond Issuance 5,150,000 Sale of Capital Assets 3,750 Flood Insurance Reimbursements 105,034 Total Other Financing Sources 5,258,784 Net Change in Fund Balance 8,813,279 Fund Balance - Beginning of the Year 4,934,011		
Bond Issuance Cost 145,477 Debt Service: 7,537 Principal 7,537 Interest 557 Total Expenditures 5,105,585 Excess of Revenues over Expenditures 3,554,495 Other Financing Sources: Proceeds from Bond Issuance 5,150,000 Sale of Capital Assets 3,750 Flood Insurance Reimbursements 105,034 Total Other Financing Sources 5,258,784 Net Change in Fund Balance 8,813,279 Fund Balance - Beginning of the Year 4,934,011		
Debt Service: 7,537 Principal 7,537 Interest 557 Total Expenditures 5,105,585 Excess of Revenues over Expenditures 3,554,495 Other Financing Sources: Proceeds from Bond Issuance 5,150,000 Sale of Capital Assets 3,750 Flood Insurance Reimbursements 105,034 Total Other Financing Sources 5,258,784 Net Change in Fund Balance 8,813,279 Fund Balance - Beginning of the Year 4,934,011		
Principal 7,537 Interest 557 Total Expenditures 5,105,585 Excess of Revenues over Expenditures 3,554,495 Other Financing Sources: Proceeds from Bond Issuance 5,150,000 Sale of Capital Assets 3,750 Flood Insurance Reimbursements 105,034 Total Other Financing Sources 5,258,784 Net Change in Fund Balance 8,813,279 Fund Balance - Beginning of the Year 4,934,011		143,477
Interest 557 Total Expenditures 5,105,585 Excess of Revenues over Expenditures 3,554,495 Other Financing Sources: Proceeds from Bond Issuance 5,150,000 Sale of Capital Assets 3,750 Flood Insurance Reimbursements 105,034 Total Other Financing Sources 5,258,784 Net Change in Fund Balance 8,813,279 Fund Balance - Beginning of the Year 4,934,011		7 527
Total Expenditures 5,105,585 Excess of Revenues over Expenditures 3,554,495 Other Financing Sources: Proceeds from Bond Issuance 5,150,000 Sale of Capital Assets 3,750 Flood Insurance Reimbursements 105,034 Total Other Financing Sources 5,258,784 Net Change in Fund Balance 8,813,279 Fund Balance - Beginning of the Year 4,934,011		
Excess of Revenues over Expenditures Other Financing Sources: Proceeds from Bond Issuance Sale of Capital Assets Flood Insurance Reimbursements Total Other Financing Sources Net Change in Fund Balance Fund Balance - Beginning of the Year 3,554,495 5,150,000 5,150,000 5,150,000 5,258,784 8,813,279 4,934,011		· · · · · · · · · · · · · · · · · · ·
Other Financing Sources:Proceeds from Bond Issuance5,150,000Sale of Capital Assets3,750Flood Insurance Reimbursements105,034Total Other Financing Sources5,258,784Net Change in Fund Balance8,813,279Fund Balance - Beginning of the Year4,934,011		-
Proceeds from Bond Issuance 5,150,000 Sale of Capital Assets 3,750 Flood Insurance Reimbursements 105,034 Total Other Financing Sources 5,258,784 Net Change in Fund Balance 8,813,279 Fund Balance - Beginning of the Year 4,934,011	Excess of Revenues over Expenditures	3,554,495
Sale of Capital Assets3,750Flood Insurance Reimbursements105,034Total Other Financing Sources5,258,784Net Change in Fund Balance8,813,279Fund Balance - Beginning of the Year4,934,011		5.450.000
Flood Insurance Reimbursements Total Other Financing Sources Net Change in Fund Balance S,258,784 Fund Balance - Beginning of the Year 4,934,011		
Total Other Financing Sources 5,258,784 Net Change in Fund Balance 8,813,279 Fund Balance - Beginning of the Year 4,934,011		
Net Change in Fund Balance 8,813,279 Fund Balance - Beginning of the Year 4,934,011		· · · · · · · · · · · · · · · · · · ·
Fund Balance - Beginning of the Year 4,934,011	Total Other Financing Sources	5,258,784
	Net Change in Fund Balance	8,813,279
Fund Balance - End of the Year \$ 13,747,290		4,934,011
	Fund Balance - End of the Year	\$ 13,747,290

Exhibit F

Reconciliation of the Governmental Fund Statement of Revenues, Expenditures, and Changes in Fund Balance to the Government-Wide Statement of Activities

For the Year Ended December 31, 2022

Net Change in Fund Balance, Governmental Fund (Exhibit E)

\$ 8,813,279

Amounts reported for governmental activities in the statement of activities are different because:

Capital outlays are reported in governmental funds as expenditures. However, in the statement of activities, the cost of these assets is allocated over their estimated useful lives and reported as depreciation expense. These differences consist of:

Capital Outlay	370,697
Depreciation Expense	(530,048)
Amortization Expense	(7,796)
Issuance of Capital Lease	46,358
Loss on Disposal of Asset	(7,495)

Prepaid insurance is not recorded as an expense in the statement of net position, but requires the use of current financial resources and therefore is reported as an expenditure in the governmental fund. This amount represents the total change in prepaid insurance.

7.013

Accrued interest is not recorded as an expense in the statement of net positions, but requires the use of current financial resources and therefore is reported as an expenditure in the governmental fund. This is the change in accrued interest from the prior year:

Prior Year Accrued Interest Current Year Accrued Interest

(39,634)

The issuance of long-term debt (e.g. bonds) provides current financial resources to governmental funds, while the repayment of the principal of long-term debt consumes the current financial resources of governmental funds. Neither transaction, however, has an effect on net position. Also, governmental funds report the effect of issuance costs, discounts, and similar items when debt is first issued, whereas these amounts are deferred and amortized in the statement of activities:

Lease Payments	7,537
Issuance of Capital Lease	(46,358)
Issuance of Series 2022 Bonds	(5,150,000)

In accordance with Governmental Accounting Standards Board Statement No. 68, the net pension liability related pension plans is not required to be recorded in the governmental fund financial statements. Adjustments to pension expense related to charges in deferred outflows of resources and deferred inflows of resources are reflected in the statement of activities:

Net Change in Pension Expense	(371,798)
Contributions from Non-Employer Contributing Entities	126,808

Change in Net Position of Governmental Activities (Exhibit B)

3,218,563

Notes to Financial Statements For the Year Ended December 31, 2022

Narrative Profile

Livingston Parish Fire Protection District No. 4 (the "District") is a body corporate created by the Livingston Parish Council as provided by Louisiana Revised Statutes (LRS). The District is governed by a board of five commissioners: two are appointed by the Livingston Parish Council, one is appointed by the Mayor and Board of Alderman of the Village of Port Vincent, Louisiana, one is appointed by the Mayor and Board of Councilman of the City of Walker, and one member is to be selected by the four appointed members. The District was created on March 22, 1975, for the purpose of providing fire protection and prevention to District Four of the Parish of Livingston.

The financial statements of the District have been prepared in accordance with accounting principles generally accepted in the United States of America as applied to governmental units. The Government Accounting Standards Board (GASB) is the accepted standard setting body for establishing governmental accounting and financial reporting principles. These principles are found in the Codification of Governmental Accounting and Financial Reporting Standards. The accompanying financial statements have been prepared in accordance with such principles. The more significant of these accounting policies are described below and, where appropriate, subsequent pronouncements will be referenced.

1. Summary of Significant Accounting Policies

A. Financial Reporting Entity

Section 2100 of the GASB Codification, *Defining the Financial Reporting Entity*, established criteria for determining the governmental reporting entity and component units that should be included within the reporting entity. Under provisions of this Statement, the District is considered a component unit of the Livingston Parish Council. As a component unit, the accompanying financial statements are included within the reporting of the primary government, either blended into those financial statements or separately reported as discrete component units.

B. Fund Accounting

The District uses fund accounting to maintain its financial records and the results of its operations. Fund accounting is designed to demonstrate legal compliance and to aid management by segregating transactions related to certain District functions and activities. A fund is defined as a separate fiscal and accounting entity with a self-balancing set of accounts.

Governmental Funds

Governmental funds account for all the District's general activities. These funds focus on the sources, uses, and balances of current financial resources. Expendable assets are assigned to the various governmental funds according to the purposes for which they may be used. Current liabilities are assigned to the fund from which they will be paid. The difference between a governmental fund's assets and liabilities is reported as fund balance. In general, fund balance represents the accumulated expendable resources that may be used to finance future period programs or operations of the District. The following is the District's governmental fund:

<u>General Fund</u> - the primary operating fund of the District, which accounts for all the operations of the District, except those required to be accounted for in other funds.

Notes to Financial Statements (Continued) For the Year Ended December 31, 2022

C. Measurement Focus / Basis of Accounting

Basic Financial Statements – Government-Wide Financial Statements

The statement of net position and the statement of activities display information about the District as a whole. These statements include all the financial activities of the District with most of the interfund activities removed. Information contained in these columns reflects the economic resources measurement focus and the accrual basis of accounting. Revenues, expenses, gains, losses, assets, and liabilities resulting from exchange or exchange-like transactions are recognized when the exchange occurs (regardless of when cash is received or disbursed). Revenues, expenses, gains, losses, assets, and liabilities resulting from nonexchange transactions are recognized in accordance with the requirements of GASB Statement No. 33, Accounting and Financial Reporting for Nonexchange Transactions.

The statement of activities demonstrates the degree to which the direct expenses of a given function or segment are offset by program revenues. Direct expenses are those that are clearly identifiable with a specific function or segment. Program revenues include (1) charges to customers or applicants who purchase, use, or directly benefit from goods, services, or privileges provided by a given function or segment and (2) grants and contributions that are restricted to meeting the operational or capital requirements of a particular function or segment. Interest earnings and other revenues not properly included among program revenues are reported instead as general revenues.

The District does not allocate indirect expenses.

Basic Financial Statements – Governmental Funds

The amounts reflected in the General Fund are accounted for using a current financial resources measurement focus. With this measurement focus, only current assets and current liabilities are generally included on the balance sheet. The statement of changes in fund balances reports on the sources (i.e., revenues and other financing sources) and uses (i.e., expenditures and other financing uses) of current financial resources. This approach is then reconciled, through adjustment, to a government-wide view of the District's operations.

The amounts reflected in the General Fund use the modified accrual basis of accounting. Under this basis of accounting, revenues are recognized when susceptible to accrual (i.e., when they become both measurable and available). Measurable means the amount of the transaction can be determined and available means collectible within the current period or soon enough thereafter to pay liabilities of the current period. The District considers all revenues available if they are collected within 60 days after the fiscal year end. Expenditures are recorded when the related liability is incurred, except for interest and principal payments on long-term debt, which are recognized when due, and certain compensated absences and claims and judgments which are recognized when the obligations are expected to be liquidated with expendable available financial resources. The governmental funds use the following practices in recording revenues and expenditures:

<u>Revenues</u> – Revenues are generally recognized when they become measurable and available as net current assets. Taxes, state revenue sharing, grants, interest revenue, and other revenues are recorded when due.

Notes to Financial Statements (Continued) For the Year Ended December 31, 2022

<u>Expenditures</u> – Expenditures are generally recognized under the modified accrual basis of accounting when the related fund liability is incurred.

<u>Reconciliation</u> – Explanation of differences between the governmental fund balance sheet and the government-wide statement of net position is presented in Exhibit D of the basic financial statements. Explanation of differences between the governmental fund statement of revenues, expenditures, and changes in fund balance and the government-wide statement of activities is presented in Exhibit F of the basic financial statements.

D. Budgets and Budgetary Accounting

The District adopted an operating budget for its General Fund for the fiscal year ended December 31, 2022. The budget for this fund is adopted on the modified accrual basis of accounting consistent with generally accepted accounting principles (GAAP). The District follows these procedures in establishing the budgetary data reflected in these financial statements:

- 1. The Fire Chief prepares a proposed budget and submits same to the Board of Commissioners no later than fifteen days prior to the beginning of each fiscal year.
- 2. A summary of the proposed budget is published and the public notified that the proposed budget is available for public inspection. At the same time, a public hearing is called.
- 3. A public hearing is held on the proposed budget at least ten days after publication of the call for the hearing.
- 4. Once a public hearing is held and all of the action necessary to finalize and implement the budget is completed, the budget is adopted through the passage of a resolution prior to the commencement of the fiscal year for which the budget is adopted.

The adopted budget constitutes the authority of the Fire Chief to incur liabilities and authorize expenditures from the respective budgeted funds. Additionally, certain expenditures are approved monthly by the Board before payment.

E. Deposits and Investments

The District's cash and cash equivalents are considered to be cash on hand, demand deposits, interest bearing demand deposits, and short-term investments with original maturities of three months or less from the date of acquisition. Under state law, the District may deposit funds in demand deposits, interest bearing demand deposits, money market accounts, or time deposits with state banks organized under Louisiana law and national banks having their principal offices in Louisiana. In addition, the District may invest in United States bonds, treasury notes, or certificates. These are classified as investments if their original maturities exceed 90 days; however, if the original maturities are 90 days or less, they are classified as cash equivalents.

Investments for the District are reported at cost. The state investment pool (LAMP) operates in accordance with state laws and regulations. The reported value of the pool is the same as the fair value of the pool shares. The LAMP annual report can be found at the official LAMP website.

Notes to Financial Statements (Continued) For the Year Ended December 31, 2022

F. Receivables and Payables

All trade and tax receivables are shown net of an allowance for uncollectible tax.

Property Taxes

For the year 2022, taxes of 25.00 mills were levied on property within the District's boundaries. Total taxes levied were \$7,184,420. At December 31, 2022, the ad valorem tax receivable was \$7,184,420. Ad valorem taxes receivable at December 31, 2022, are recorded net of a 4.0% allowance for uncollectible taxes (\$287,377).

User Fees

For the year 2022, a user fee of \$32 was assessed on each household within the District's boundaries. Total fees levied were \$897,856. At December 31, 2022, the user fee receivable was \$897,856. User fees receivable at December 31, 2022, are recorded net of a 4.0% allowance for uncollectible fees (\$35,914).

State Revenue Sharing

For the year 2022, the District received \$164,754 in Louisiana State Revenue Sharing. At December 31, 2022, state revenue sharing receivable totaled \$55,603. The District considers this receivable fully collectible and, therefore, has not recorded an allowance for uncollectible state revenue sharing.

G. Prepaid Items

Certain payments to vendors reflect costs applicable to future accounting periods and are recorded as prepaid items in the government-wide statements. Current year amounts relate to prepaid insurance costs.

H. Capital Assets

Capital assets are recorded as expenditures of the governmental funds and as assets in the government-wide financial statements. Capital assets are valued at historical cost or estimated historical cost if actual cost was not available. Donated capital assets are valued at their estimated fair market value at the date of donation. At December 31, 2022, the District did not have a formal capitalization policy establishing a capitalization / expense threshold.

Maintenance, repairs, and minor equipment are charged to operations when incurred. Expenditures that materially change capacities or extend useful lives are capitalized. Upon sale or retirement of land, buildings, and equipment, the cost and related accumulated depreciation, if applicable, are eliminated from the respective accounts and any resulting gain or loss is included in the results of operations.

I. Compensated Absences

At December 31, 2022, the District has no plan or provision for compensated absences, pension plan, or other post-employment benefits. Employees may accrue up to one (1) year of vacation hours. All other time cannot be accumulated and must be taken by the end of the year. Although the District provides this benefit, the amount of actual accrued vacation time was minimal and not accrued for.

Notes to Financial Statements (Continued)
For the Year Ended December 31, 2022

J. Long-Term Obligations

In the government-wide financial statements, long-term debt and other long-term obligations are reported as liabilities in the statement of net position. Bond premiums and discounts, as well as issuance costs, are deferred and amortized over the life of the bonds using the effective interest method. Bonds payable are reported net of the applicable bond premium or discount. Bond issuance costs are reported as deferred charges and amortized over the term of the related debt.

In the fund financial statements, governmental fund types recognize bond premiums and discounts, as well as bond issuance costs, during the current period. The face amount of debt issued is reported as other financing sources. Premiums received on debt issuances are reported as other financing sources, while discounts on debt issuances are reported as other financing uses. Issuance costs, whether or not withheld from the actual debt proceeds received, are reported as debt service expenditures.

K. Net Position

In the government-wide statements, equity is classified as net position and displayed in three components:

- Net Investment in Capital Assets consists of the historical cost of capital assets, including any
 restricted capital assets, net of accumulated depreciation, and reduced by the outstanding balances of
 any bonds, mortgages, notes, or other borrowings that are attributable to the acquisition, construction,
 or improvement of those assets.
- 2. Restricted this component of net position consists of assets that have constraints that are externally imposed by creditors, grantors, contributors, or laws or regulations of other governments, or constraints imposed by law through constitutional provisions or enabling legislation.
- 3. Unrestricted all other net position is reported in this category.

When both restricted and unrestricted resources are available for use, it is the District's policy to use restricted resources first, then unrestricted resources as they are needed.

L. Fund Balance

In the governmental fund financial statements, fund balances are classified as follows:

- 1. Nonspendable Fund Balance amounts that cannot be spent because they are either not in spendable form or legally or contractually required to be maintained intact.
- 2. Restricted Fund Balance amounts that can be spent only for the specific purposes due to enabling legislation, State or Federal laws, or externally imposed by grantors, creditors, or citizens.

Notes to Financial Statements (Continued) For the Year Ended December 31, 2022

- 3. Committed Fund Balance amounts that can be used only for the specific purposes determined by a formal action of the Board of Commissioners (the District's highest level of decision-making authority).
- 4. Assigned Fund Balance amounts intended to be used by the District for specific purposes but do not meet the criteria to be classified as restricted or committed.
- 5. Unassigned Fund Balance all amounts not included in other spendable categories.

When fund balance resources are available for a specific purpose in multiple classifications, the District will generally use the most restrictive funds first in the following order: restricted, committed, assigned, and unassigned as they are needed. However, the District's management reserves the right to selectively spend unassigned resources first and to defer the use of the other classified funds.

As of December 31, 2022, the District did not have any nonspendable, committed, or assigned fund balances.

M. Adopted Accounting Pronouncements

The GASB issued Statement No. 87, Leases. The objective of GASB 87 is to better meet the information needs of financial statement users by improving accounting and financial reporting for leases by governments. Under this Statement, a lessee is required to recognize a lease liability and an intangible right-to-use lease asset, and a lessor is required to recognize a lease receivable and a deferred inflow of resources. In May 2020, the GASB issued Statement No. 95, Postponement of the Effective Dates of Certain Authoritative Guidance, postponing the effective date of GASB 87 to reporting periods beginning after June 15, 2021. The District adopted the provisions of GASB Statement No. 87, Leases during 2022.

N. Estimates

The preparation of financial statements, in conformity with U.S. GAAP requires management to make estimates and assumptions that effect certain reported amounts and disclosures. Accordingly, actual results could differ from those estimates.

2. Stewardship, Compliance and Accountability

A. Budgetary Information

Annual budgets are adopted on a basis consistent with generally accepted accounting principles for all governmental funds. All annual appropriations lapse at year-end. See Note 1-D regarding operating budgets. The District complied with the Louisiana Local Government Budget Act in adopting its budget for the year ended December 31, 2022. The District reported favorable variances in expenditures over appropriations for the fiscal year ended December 31, 2022.

B. Deposits and Investment Laws and Regulations

In accordance with state law, all uninsured deposits of funds in financial institutions must be secured with acceptable collateral valued at the lower of market or par. As reflected in Note 3 regarding cash and cash equivalents, the District complied with the deposits and investments laws and regulations.

Notes to Financial Statements (Continued) For the Year Ended December 31, 2022

C. Deficit Fund Equity

As of December 31, 2022, the District's general fund did not have a deficit fund equity.

3. Cash, Cash Equivalents, and Investments

As reflected on Exhibit A, the District has cash and cash equivalents totaling \$4,924,713 and investments totaling \$1,618,866 at December 31, 2022. These deposits are stated at cost, which approximates market. Under state law, these deposits (or the resulting bank balances) must be secured by federal deposit insurance or the pledge of securities owned by the fiscal agent bank. The market value of the pledged securities plus the federal deposit insurance must always equal the amount on deposit with the bank. These pledged securities are held in the name of the pledging fiscal agent bank in a holding or custodial bank that is mutually acceptable to both parties.

The following is a summary of cash and investments at December 31, 2022, with the related federal deposit insurance and pledge securities:

Bank Balances:

Insured (FDIC Insurance)	\$ 250,000
Uninsured and Collateralized:	
Collateral held by pledging bank's trust department not in the District's name	4,681,554
Uninsured and Uncollateralized	 -
Total Deposits	\$ 4,931,554

Even though the pledged securities are not held in the entity's name, LRS 39:1229 imposes a statutory requirement on the custodial bank to advertise and sell the pledged securities within ten days of being notified by the District that the fiscal agent has failed to pay deposited funds upon demand. Deposits collateralized by pledged securities are considered to be exposed to credit risk (Category 3) under the provisions of GASB Statement 40. Custodial credit risk is the risk that in the event of a bank failure, the District's deposits may not be returned to it. The District does not have a deposit policy for custodial risk. As of December 31, 2022, the District was in compliance with state law which requires any uninsured cash balances with the fiscal agent bank to be adequately collateralized by a pledge of securities.

At December 31, 2022, the District's investment balances are as follows:

	Reported Amount		Fair Value	
Louisiana Asset Management Pool:				
Operating Fund	\$	1,506,273	\$ 1,506,273	
Capital Outlay Fund		112,593	 112,593	
Total	\$	1,618,866	\$ 1,618,866	

Louisiana Asset Management Pool (LAMP) is administered by LAMP, Inc., a non-profit corporation organized under the laws of the State of Louisiana. Only local government entities having contracted to participate in LAMP have an investment interest in its pool of assets. The primary objective of LAMP is to provide a safe environment for the placement of public funds in short-term, high quality investments. The

Notes to Financial Statements (Continued) For the Year Ended December 31, 2022

LAMP portfolio includes only securities and other obligations in which local governments in Louisiana are authorized to invest in accordance with LRS 33:2955.

GASB Statement No. 40, *Deposit and Investment Risk Disclosure*, requires disclosure of credit risk, custodial credit risk, concentration of credit risk, interest rate risk, and foreign currency risk for all public entity investments.

LAMP is an investment pool that, to the extent practical, invests in a manner consistent with GASB Statement No. 79. The following facts are relevant for investment pools:

- <u>Credit Risk</u>: LAMP is rated AAAm by Standard & Poor's.
- <u>Custodial Credit Risk</u>: LAMP participants' investments in the pool are evidenced by shares of the pool.
 Investments in pools should be disclosed, but not categorized because they are not evidenced by securities that exist in physical or book-entry form. The public entity's investment is with the pool, not the securities that make up the pool; therefore, no disclosure is required.
- <u>Concentration of Credit Risk</u>: Pooled investments are excluded from the 5% disclosure requirement.
- <u>Interest Rate Risk:</u> LAMP is designed to be highly liquid to give its participants immediate access to their account balances. LAMP prepares its own interest rate risk disclosure using the weighted average maturity (WAM) method. The WAM of LAMP assets is restricted to not more than 90 days and consists of no securities with a maturity in excess of 397 days or 762 days for U.S. Government floating / variable rate investments. The WAM for LAMP's total investments was 52 days as of December 31, 2022.
- Foreign Currency Risk: Not applicable.

The investments in LAMP are stated at fair value. The fair value is determined on a weekly basis by LAMP and the value of the position in the external investment pool is the same as the net asset value of the pool shares.

LAMP, Inc. is subject to the regulatory oversight of the State Treasurer and the Board of Directors. LAMP is not registered with the SEC as an investment company.

If there are any questions, please feel free to contact the LAMP administrative office at 800-249-5267.

4. Receivables

Receivables represent revenues earned in 2022 and received in 2023 as follows:

Property Tax Receivable	\$ 7,184,42	20
User Fees Receivable	897,85	56
State Revenue Sharing Receivable	55,60)3
Other Receivable	4,63	35
Allowance for Uncollectible Tax	(323,29) 1)
Receivables at December 31, 2022, Net	\$ 7,819,22	23

Notes to Financial Statements (Continued) For the Year Ended December 31, 2022

Uncollectible amounts are recognized as bad debts through the establishment of an allowance account at the time information becomes available that would indicate the uncollectibility of the particular receivable.

5. Capital Assets

Capital assets and depreciation activity as of and for the year ended December 31, 2022, are as follows:

	Beginning Balance	Additions	Deletions	Ending Balance
	Balance	Additions	Deletions	Dalance
Capital Assets Not Being Depreciated:				
Construction in Progress	\$ 217,097	\$ 93,804	\$ -	\$ 310,901
Land	684,144	179,292		863,436
Total Capital Assets Not Being				
Depreciated	901,241	273,096	-	1,174,337
Other Capital Assets:				
Furniture & Fixtures	2,261,654	92,676	7,495	2,346,835
Buildings	3,730,937	3,400	-	3,734,337
Equipment / Vehicle	6,005,279	1,525	29,842	5,976,962
Total Other Capital Assets	11,997,870	97,601	37,337	12,058,134
Less Accumulated Depreciation:				
Furniture & Fixtures	(2,063,114)	(72,857)	-	(2,135,971)
Buildings	(1,077,958)	(99,417)	-	(1,177,375)
Equipment / Vehicle	(3,801,612)	(357,774)	(29,841)	(4,129,545)
Total Accumulated Depreciation	(6,942,684)	(530,048)	(29,841)	(7,442,891)
Total Other Capital Assets, Net	5,055,186	(432,447)	7,496	4,615,243
Total	\$ 5,956,427	\$ (159,351)	\$ 7,496	\$ 5,789,580

Depreciation expense for the year ended December 31, 2022, totaled \$530,048.

All capital assets, other than land, are depreciated using the straight-line method over the following useful lives:

Description	Estimated Lives	_
Buildings and Building Improvements	10 - 40 Years	
Furniture & Fixtures	5 - 10 Years	
Vehicles	5 - 15 Years	
Equipment	5 - 10 Years	

Notes to Financial Statements (Continued) For the Year Ended December 31, 2022

6. Leases

In April 2021, the District entered into a lease purchase agreement with Wells Fargo for the lease of a printer for administration use. The lease is for 36 months with monthly payments of \$344 at an interest rate of 3.89%. The lease contains a bargain purchase agreement at the end of the lease. At December 31, 2022, the District recorded an asset of \$8,621 with accumulated amortization of \$3,933. The balance of the lease is \$4,882 with a current portion of \$3,933 as of December 31, 2022. Total payments during 2022 totaled \$3,739 of principal and \$269 of interest.

In October 2022, the District entered into a lease purchase agreement with Synovia Solutions for the lease of 57 Core Track and Trace devices. The lease is for 36 months with monthly payments of \$1,362 at an interest rate of 3.89%. The lease contains a bargain purchase agreement at the end of the lease. At December 31, 2022, the District recorded an asset of \$46,358 with accumulated amortization of \$3,863. The balance of the lease is \$42,560 with a current portion of \$14,953 as of December 31, 2022. Total payments during 2022 totaled \$3,798 of principal and \$288 of interest.

At December 31, 2022 the District recorded leased assets of \$54,979 with accumulated amortization of \$7,795 to net to \$47,184.

The following is a summary of the changes in capital lease payables for the year ended December 31, 2022:

	 lance at 1/01/22	Debt Issued	I	Debt Retired	alance at 2/31/22
Capital Lease - Wells Fargo	\$ 8,621	\$ _	\$	3,739	\$ 4,882
Capital Lease - Synovia Solutions	\$ -	\$ 46,359	\$	3,798	\$ 42,561

The annual requirements to amortize outstanding debt at December 31, 2022, are as follows:

Year Ended	Lease	
December 31,	Payments	
2023	\$ 20,33	52
2024	17,3	46
2025	12,2	58
2026	-	
2027		
Thereafter		
	49,93	56
Less: Interest Portion	2,5	13
	\$ 47,4	43

Notes to Financial Statements (Continued) For the Year Ended December 31, 2022

7. Accounts Payable

Accounts payables at December 31, 2022, are as follows:

Vendor and Other Payables	\$	239,426
Tax Collector Fees Payable		103,433
Pension Fund Deduction Payable		277,809
User Fees Assessment Charges	<u></u>	34,478
Total	\$	655,146

8. Long Term Debt

The following is a summary of debt transactions for the District for the year ended December 31, 2022:

Type of Debt	 ance at 01/22	Debt Issued	Debt Retired]	Balance at 12/31/22	_	ue Within One Year
Series 2022 \$5,150,000							
Revenue Bonds	\$ -	\$ 5,150,000	\$ 	\$	5,150,000	\$	365,000
	\$ -	\$ 5,150,000	\$ -	\$	5,150,000	\$	365,000

Long-term debt at December 31, 2022, is comprised of the following:

\$5,150,000 Revenue Bonds, Series 2022 dated October 28, 2022; Due in annual installments of \$355,000 - \$525,000 through March 1, 2034; With interest at 3.89% (Payable from a pledge of the proceeds of a 20-year, 15 mill ad valorem tax).

\$5,150,000

Payments of principal and interest on the Revenue Bonds are secured by a pledge and dedication of the proceeds of the fifteen (15.00) mills, twenty (20) year property tax approved by the District voters on April 30, 2022. The annual requirements to amortize all debt outstanding at December 31, 2022, including interest payments of \$1,265,776 are as follows:

December 31,	Bonds
2023	\$ 534,863
2024	534,232
2025	535,131
2026	535,446
2027	535,178
2028 - 2032	2,670,470
2033 - 2034	1,070,456
	6,415,776
Less: Interest Portion	1,265,776
	\$ 5,150,000

Notes to Financial Statements (Continued) For the Year Ended December 31, 2022

9. Dedication of Proceeds and Flow of Funds – Ad Valorem Tax

Proceeds of the 20-year special tax of 15 mills on the dollar of assessed valuation on all property subject to taxation in the District (2022 collections of \$4,138,226) are dedicated for the purpose of providing funds for the construction and improvement of fire protection facilities and acquisition of related equipment within the District.

The District, through its governing authority, adopted a resolution on October 17, 2022, authorizing the issuance of \$5,150,000 Revenue Bonds, Series 2022. In that resolution, the proceeds of the fifteen (15.00) mills, twenty (20) year property tax were pledged and dedicated in an amount sufficient for payment of the bonds authorized and interest as they become due and for other purposes.

After funds have been set aside out of the revenues of the taxes for each tax roll year sufficient to pay the principal and interest on the bonds for the ensuing calendar year, then any excess of annual revenues of the taxes remaining for that tax roll year shall be free for expenditure by the District for the purposes for which the taxes were authorized by the voters.

10. Bond Compliance Requirements

The \$5,150,000 Revenue Bonds, Series 2022 were approved via a board resolution on July 18, 2022. These bonds shall mature in 2034 and bear an interest rate of 3.89% per annum. The bonds shall be paid solely from a pledge of the proceeds of a 20-year, 15 mill ad valorem tax. The bond resolution requires the following accounts to be established as follows:

The "Bond Proceeds Fund" shall be established and maintained with the Paying Agent and be used to receive the proceeds of the Bonds, to retain therein \$150,000 required to pay costs of issuance, as set forth in the Paying Agent Agreement, and to transfer the remaining \$5,000,000 to the Fiscal Agent to be deposited in the Project Fund. If one hundred eighty (180) days after the closing date, a balance remains in the Bond Proceeds Fund, the Paying Agent shall transfer the balance to the Fiscal Agent to be deposited to the Project Fund.

The District shall establish a *'Tax Revenue Fund"* with the Fiscal Agent, into which will be deposited the proceeds of the 20-year, 15 mill ad valorem tax, as received. On or before the 20th day of each month, commencing January 20 of each year, until notice is given by the Paying Agent that sufficient money has been received to meet the annual principal and interest requirement for the Bonds, all sums on deposit in the Tax Revenue Fund shall be transferred to the Paying Agent for deposit into the Debt Service Fund. Any moneys remaining in the Tax Revenue Fund on the last day of each month, and after making the required payments into the funds and accounts as set forth above, shall be considered surplus. Such surplus may be used by the District for any lawful purpose of the District consistent with the dedicated purpose of the tax.

The Series 2022 "Debt Service Fund" is to be created and maintained with the Paying Agent and used to receive transfers from the Tax Revenue Fund. The Debt Service Fund is intended to provide for the payment of the principal of, premium, if any, and interest on all Bonds as they fall due.

Notes to Financial Statements (Continued) For the Year Ended December 31, 2022

The District shall establish a "*Project Fund*" to be held by the Fiscal Agent. The Project Fund shall be held in trust pursuant to the Bond Resolution and shall be used to receive the immediate transfer from the Paying Agent of the balance of the proceeds of the Bonds. Moneys in the Project Fund shall be applied to the costs of the Project and, pending such application, shall be subject to a lien and charge in favor of the Bondholders for the further security of such Bondholders until paid out or transferred as herein provided.

The District was not in compliance with the bond covenants at December 31, 2022 as a separate Tax Revenue Fund and separate Project Fund were not established by the District.

11. Pension Plan - Firefighters' Retirement System of Louisiana

General Information about the Pension Plan

<u>Plan Description</u> – Employees of the District are eligible for participation in the Firefighters' Retirement System of Louisiana (the "System") – a cost-sharing, multiple-employer defined benefit pension plan administered by a Board of Trustees and established by Act 434 of the 1979 Regular Session of the Louisiana Legislature. The System issues a publicly available financial report that can be obtained at www.lafirefightersret.com/finance.html. The report may also be obtained by writing to the Firefighters' Retirement System, 3100 Brentwood Drive, Baton Rouge, LA 70809, or by calling (225) 925-4060.

Benefits Provided —Any person who becomes an employee as defined in LRS 11:2252 on and after January 1, 1980 shall become a member as a condition of employment. No person who has attained age fifty or over shall become a member of the System, unless the person becomes a member by reason of a merger or unless the System received an application for membership before the applicant attained the age of fifty. No person who has not attained the age of eighteen years shall become a member of the System. Any person who has retired from service under any retirement system or pension fund maintained basically for public officers and employees of the state, its agencies or political subdivisions, and who is receiving retirement benefits therefrom may become a member of this System, provided the person meets all other requirements for membership. Service credit from the retirement system or pension plan from which the member is retired shall not be used for reciprocal recognition of service with this System, or for any other purpose in order to attain eligibility or increase the amount of service credit in this System.

<u>Deferred Retirement Option Plan</u> – After completing 20 years of creditable service and age 50 or 25 years at any age, a member may elect to participate in the deferred retirement option plan (DROP) for up to 36 months.

Upon commencement of participation in DROP, employer and employee contributions to the System cease. The monthly retirement benefit that would have been payable is paid into the member's DROP account. Upon termination of employment, a participant in the program has several options to receive their DROP benefit. A member may (1) elect to roll over all or a portion of their DROP balance into another eligible qualified plan, (2) receive a lump-sum payment from the account, (3) receive single withdrawals at the discretion of the member, (4) receive monthly or annual withdrawals, or (5) receive an annuity based on the DROP account balance. These withdrawals are in addition to the member's regular monthly benefit.

If employment is not terminated at the end of the 36 months, the participant resumes regular contributions to the System. No payments may be made from the deferred retirement option plan account until the participant retires.

Notes to Financial Statements (Continued) For the Year Ended December 31, 2022

<u>Initial Benefit Option Plan</u> – Effective June 16, 1999, members eligible to retire and who do not choose to participate in DROP may elect to receive, at the time of retirement, an initial benefit option (IBO) in an amount up to 36 months of benefits, with an actuarial reduction of their future benefits. Such amounts may be withdrawn or remain in the IBO account earning interest at the same rate as the DROP account.

<u>Contributions</u> – Per Act 434 of the 1979 Regular Session of the Louisiana Legislature, contribution rates for employees are established by state law and employer contribution rates are actuarially determined each year. Employees are required to contribute 10% of their annual pay. The District's contractually required contribution rate for the year ended December 31, 2022, was 33.75% for the period January 2022 through June 2022 and 33.25% for the period July 2022 through December 2022. Contributions to the System from the District were \$406,140 for the year ended December 31, 2022.

Pension Liabilities, Pension Expense, and Deferred Outflows of Resources and Deferred Inflows of Resources Related to Pensions

At December 31, 2022, the District reported a liability of \$3,141,189 for its proportionate share of the net pension liability. The net pension liability was measured as of June 30, 2022, and the total pension liability used to calculate the net pension liability was determined by an actuarial valuation as of that date. The District's proportion of the net pension liability was based on a projection of the District's December 31, 2022, contributions to the pension plan, relative to the projected contributions of all participating employers, actuarially determined. At June 30, 2022, the District's proportion was 0.445477 %, which was an increase of 0.028224% from its proportion measured as of June 30, 2021.

For the year ended December 31, 2022, the District recognized pension expense of \$371,798. At December 31, 2022, the District reported deferred outflows of resources and deferred inflows of resources related to pensions from the following sources:

	Deferred	I	Deferred
O	utflows of	Iı	nflows of
I	Resources	R	lesources
\$	18,774	\$	148,059
	259,014		-
	711,562		_
	672,428		789
<u> </u>	207,116		
\$	1,868,894	\$	148,848
	O F	259,014 711,562 672,428 207,116	Outflows of Resources R \$ 18,774 \$ \$ \$ \$ \$ \$ \$ \$ \$ \$ \$ \$ \$ \$ \$ \$ \$ \$

Notes to Financial Statements (Continued) For the Year Ended December 31, 2022

\$207,116 reported as deferred outflows of resources related to pensions resulting from District contributions subsequent to the measurement date will be recognized as a reduction of the net pension liability in the year ended December 31, 2022. Other amounts reported as deferred outflows of resources and deferred inflows of resources related to pensions will be recognized in pension expense as follows:

Year Ended:

December 31, 2023	\$ 453,285
December 31, 2024	341,093
December 31, 2025	188,659
December 31, 2026	450,236
December 31, 2027	67,920
Thereafter	12,526

<u>Actuarial Assumptions</u> – The total pension liability in the June 30, 2022, actuarial valuation was determined using the following actuarial assumptions, applied to all periods included in the measurement:

Investment Rate of Return 6.90% per annum (net of fees)

Estimated Remaining Service Life 7 Years, closed period Inflation 2.500% per annum

Salary Increases Vary from 14.10% in the first two years of

service to 5.20% after 3 years

Cost of Living Adjustments Only those previously granted

Mortality rates were based on the Pub-2010 Public Retirement Plans Mortality Table for Safety Below-Median Employees for active members, the Pub-2010 Public Retirement Plans Mortality Table for Safety Below-Median Healthy Retirees for annuitants and beneficiaries, and the Pub-2010 Public Retirement Plans Mortality Table for Safety Disabled Retirees for disabled retirees for Males or Females, as appropriate.

The actuarial assumptions used in the June 30, 2022, valuation were based on the results of an actuarial experience study for the period July 1, 2014 to June 30, 2019.

The June 30, 2022, estimated long-term expected rate of return on pension plan investments was determined by the System's actuary using the System's target asset allocation as of January 2022 and the Curran Actuarial Consulting average study for 2022. The Consultants' Average Study included projected nominal rates of return, standard deviations of returns, and correlations of returns for a list of common asset classes collected from a number of investment consultants and investment management firms. Each consultant's response included nominal expected long-term rates of return. In order to arrive at long term expected arithmetic real rates of return, the actuary normalized the data received from the consultant's responses in the following ways. Where nominal returns were geometric, the actuary converted the return to arithmetic by adjusting for the long-term standard deviation and then reduced the assumption by the long-term inflation assumption. Using the target asset allocation for the System and the average values for expected real rates of return, standard deviation of returns, and correlation of returns, an arithmetic expected nominal rate of return and standard deviation for the portfolio was determined. The System's long-term assumed rate of inflation of 2.50% was used in this process for the fiscal year ended June 30, 2022.

Notes to Financial Statements (Continued) For the Year Ended December 31, 2022

Best estimates of arithmetic real rates of return for each major class included in the System's target asset allocation as of June 30, 2022, are summarized in the following table:

			Long-Term
		Target Asset	Expected Real
	Asset Type	Allocation	Rate of Return
	U.S. Equity	27.50%	5.64%
	Non-U.S. Equity	11.50%	5.89%
Equity	Global Equity	10.00%	5.99%
	Emerging Market		
	Equity	7.00%	7.75%
	U.S. Core Fixed		
	Income	18.00%	0.84%
Fixed Income	U.S. TIPS	3.00%	0.51%
	Emerging Market		
	Debt	5.00%	2.99%
	Global Tactical		
Multi-Asset Strategies	Asset Allocation	0.00%	3.14%
	Risk Parity	0.00%	3.14%
	Private Equity	9.00%	8.99%
Alternatives	Real Estate	6.00%	4.57%
	Real Assets	3.00%	4.89%

<u>Discount Rate</u> – The discount rate used to measure the total pension liability was 6.90%. The projection of cash flows used to determine the discount rate assumes that contributions from plan members will be made at the current contribution rates, and that contributions from participating employers and non-employer contributing entities will be made at the actuarially-determined rates approved by the Board of Trustees and by the Public Retirement Systems' Actuarial Committee taking into consideration the recommendation of the System's actuary. Based on those assumptions, the System's fiduciary net position was projected to be available to make all projected future benefit payments of current plan members. Therefore, the long-term expected rate of return on pension plan investments was applied to all periods of projected benefit payments to determine the total pension liability.

Sensitivity of the District's Proportionate Share of the Net Pension Liability to Changes in the Discount Rate – The following presents the District's proportionate share of the net pension liability calculated using the discount rate of 6.90%, as well as what the District's proportionate share of the net pension liability would be if it were calculated using a discount rate that is one percentage-point lower (5.90%) or one percentage-point higher (7.90%) than the current rate:

	1.0%		Current	1.0%
	Decrease (5.90%)	D	iscount Rate (6.90%)	Increase (7.90%)
District's Proportionate Share of the				
Net Pension Liability	\$ 4,647,040	\$	3,141,189	\$ 1,885,202

Notes to Financial Statements (Continued) For the Year Ended December 31, 2022

<u>Pension Plan Fiduciary Net Position</u> – Detailed information about the pension plan's fiduciary net position is available in the separately issued System financial report.

<u>Payables to the Pension Plan</u> – As of December 31, 2022, the District had payables totaling \$65,182 due to the System, which represents the employee and employer's share of the December 2022 contributions.

12. Deferred Compensation Plan

The District offers employees a deferred compensation plan created in accordance with Section 457 of the Internal Revenue Code (IRC) of 1986. The assets of the plan are held in trust as described in IRC 457 (g) for the exclusive benefit of the participants and their beneficiaries. The custodian thereof for the exclusive benefit of the participants holds the custodial account for the beneficiaries of the plan, and the assets may not be diverted to any other use. The administrators are agents of the employer for purposes of providing direction the custodian of the custodial account from time to time for the investment of the funds held in the account, transfer of assets to or from the account, and all other matters. Plan balances and activities are not reflected in the District's financial statements.

The District's total contributions made to the plan were \$-0- for the year ended December 31, 2022.

13. Tax Abatement Program

The Louisiana Industrial Ad Valorem Tax Exemption Program (ITEP) is an original state incentive program which offers attractive tax incentive for manufacturers within the state. The program abates, for up to ten years, local property taxes (ad valorem) on a manufacturer's new investment and annual capitalized additions related to the manufacturing site. This exemption is granted per contract with the Louisiana Department of Economic Development and will specify the buildings and / or personal property items covered by the exemption. For the 2022 calendar year, estimated forgone ad valorem taxes due to this abatement program was \$3,993 for the District.

14. On-Behalf Payments

Supplementary salary payments are made by the State of Louisiana directly to certain District employees. The District is not legally responsible for these salaries. Therefore, the basis for recognizing the revenue and expenditure payments is actual contributions made by the State. For the fiscal year ended December 31, 2022, the State paid supplemental salaries to the District's employees in the amount of \$124,134.

Notes to Financial Statements (Continued) For the Year Ended December 31, 2022

15. Compensation Paid to Board Members

The following schedule of per diem payments to Board members is presented in compliance with House Concurrent Resolution No. 54 of the 1979 Session of the Louisiana Legislature. As authorized by LRS 40:1498, each member of the Board shall be reimbursed \$30 for attending meetings of the board, not to exceed two meetings in any one calendar moth, and may be reimbursed any expenses incurred in performing the duties imposed upon them by virtue of their serving as members. The following is a breakdown of per diem paid to Board members:

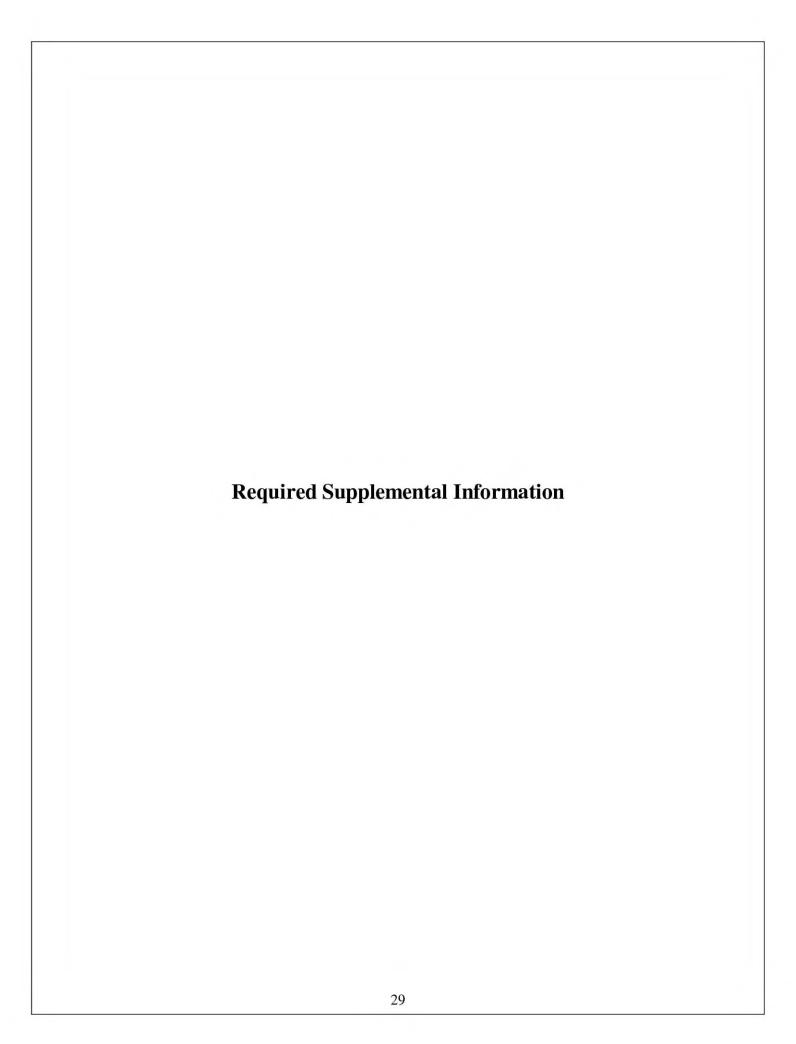
Robert Dugas, Chairman	\$ -
Jeffrey S. Easley, Vice-Chairman	270
Darren L. Blevins, Board Member	360
Leslie A. Falks, Board Member	360
Joseph Blanchard, Board Member	240
Total	\$ 1,230

16. Contingent Liabilities

The District is exposed to various risks of loss related to torts, theft of, damage to, and destruction of assets, errors and omissions, injuries to employees, and natural disasters. These risks of loss are covered by a comprehensive commercial insurance policy and workers compensation insurance. Claims resulting from these risks have historically not exceeded insurance coverage. Therefore, no accrual for any loss contingency has been made in the financial statements.

17. Subsequent Events

Management has evaluated all other subsequent events through the date that the financial statements were available to be issued, June 15, 2023 and determined that no events occurred that required disclosure.



Schedule of Revenues, Expenditures, and Changes in Fund Balance –
Budget (GAAP Basis) and Actual
For the Year Ended December 31, 2022

n.	_	Original Budget	_	Final Budget	_	Amounts - Budgetary Basis	F	ariance with inal Budget Favorable / Unfavorable)
Revenues: Ad Valorem Taxes	\$	2,600,000	\$	2,687,200	\$	6,937,691	\$	4,250,491
User Fees	φ	790,000	Φ	836,360	φ	876,613	φ	40,253
Fire Insurance Rebate		200,000		399,294		399,294		-0,233
State Revenue Sharing		155,000		161,421		164,754		3,333
On Behalf Payments		114,000		123,208		124,134		926
Interest		17,400		37,065		45,620		8,555
Other Revenues		49,000		69,373		111,974		42,601
Total Revenues	-	3,925,400		4,313,921		8,660,080	-	4,346,159
Expenditures:								
Public Safety - Fire Protection:								
Salaries & Related Benefits		2,303,900		2,412,768		2,394,957		17,811
Insurance		607,000		726,026		698,954		27,072
Collection Fees		237,000		242,338		417,929		(175,591)
Repairs & Maintenance		258,900		348,171		348,510		(339)
Fuel & Oil		69,325		115,714		119,638		(3,924)
Professional Fees		97,500		131,430		126,229		5,201
Supplies		87,200		101,835		91,845		9,990
Utilities		110,600		136,333		129,181		7,152
Telephone		30,600		33,950		37,305		(3,355)
Maintenance Contracts		48,000		30,000		29,823		177
Office Supplies & Postage		12,550		10,550		10,924		(374)
Training		16,500		24,270		19,888		4,382
Dues & Subscriptions		8,000		9,616		10,287		(671)
Miscellaneous		58,825		110,194		99,489		10,705
Bond Issuance Cost		-		-		145,477		(145,477)
Capital Outlay		1,475,000		834,350		417,055		417,295
Debt Service				_		8,094		(8,094)
Total Expenditures		5,420,900		5,267,545		5,105,585		170,054
Excess of Revenues over Expenditures		(1,495,500)		(953,624)		3,554,495		4,508,119
Other Financing Sources:								
Proceeds from Bond Issuance		-		5,000,000		5,150,000		150,000
Sale of Capital Assets		-		-		3,750		3,750
FEMA Reimbursement		_		105,034		105,034		-
Net Change in Fund Balances		(1,495,500)		4,151,410		8,813,279		4,661,869
Fund Balance:								
Beginning of the Year		4,934,011		4,934,011		4,934,011		_
End of the Year	\$	3,438,511	\$	9,085,421	\$	13,747,290	\$	4,661,869

Schedule of the District's Proportionate Share of the Net Pension Liability
For the Year Ended December 31, 2022

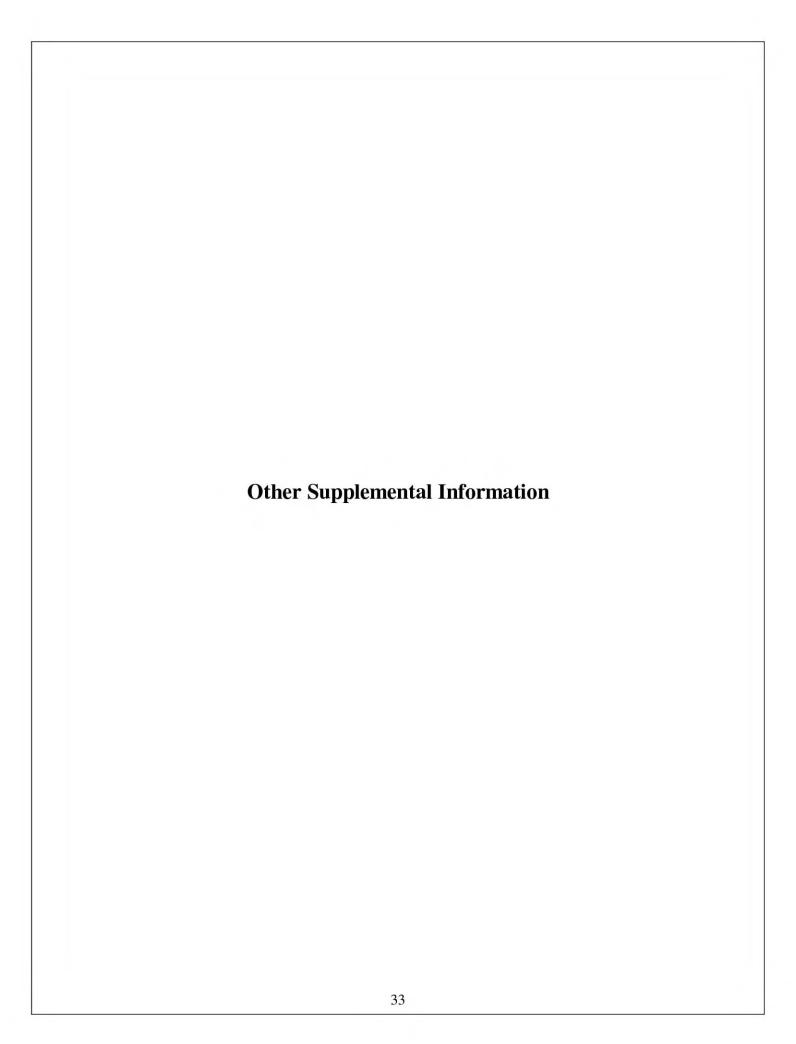
_	Fiscal Year*	District's Proportion of the Net Pension Liability	ct's Proportionate Share of the Pension Liability	District's Covered Employee Payroll	District's Proportionate Share of the Net Pension Liability as a Percentage of its Covered Employee Payroll	Plan Fiduciary Net Position as a Percentage of the Total Pension Liability
	2022	0.445477%	\$ 3,141,189	\$ 1,229,741	255.44%	74.68%
	2021	0.417253%	\$ 1,478,683	\$ 1,074,995	137.55%	86.78%
	2020	0.378581%	\$ 2,624,153	\$ 942,521	278.42%	72.61%
	2019	0.372201%	\$ 2,330,689	\$ 899,562	259.09%	73.96%
	2018	0.317795%	\$ 1,827,982	\$ 836,844	218.44%	74.76%
	2017	0.203338%	\$ 1,165,503	\$ 646,606	180.25%	73.55%
	2016	0.120076%	\$ 785,406	\$ 263,026	298.60%	68.16%
	2015	0.080755%	\$ 435,844	\$ 171,619	253.96%	72.45%
	2014	0.066509%	\$ 295,959	\$ 123,451	239.74%	76.02%

^{*} The amounts presented for each fiscal year were determined as of June 30 of that year

Schedule of the District's Contributions For the Year Ended December 31, 2022

Fiscal Year	ntractually ed Contribution	Contributions in Relation to the Contractually Required Contribution		Contribution Deficiency / (Excess)		District's Covered Employee Payroll		Contributions as a Percentage of Covered Employee Payroll	
2022	\$ 406,140	\$	406,140	\$	-	\$	1,229,741	33.03%	
2021	\$ 353,948	\$	353,948	\$	-	\$	1,074,995	32.93%	
2020	\$ 261,656	\$	261,656	\$	-	\$	942,521	27.76%	
2019	\$ 238,384	\$	238,384	\$	-	\$	899,562	26.50%	
2018	\$ 221,764	\$	221,764	\$	-	\$	836,844	26.50%	
2017	\$ 167,779	\$	167,779	\$	-	\$	646,606	25.95%	
2016	\$ 71,674	\$	71,674	\$	-	\$	263,026	27.25%	
2015	\$ 50,199	\$	50,199	\$	-	\$	171,619	29.25%	
2014	\$ 33,654	\$	33,654	\$	-	\$	123,451	27.26%	

^{*} The amounts presented for each fiscal year were determined as of June 30 of that year



Schedule 4

Schedule of Compensation, Benefits and Other Payments to Agency Head For the Year Ended December 31, 2022

Agency Head: James Wascom, Fire Chief

Purpose	<u></u>	Amount
Salary	\$	108,750
Benefits - Insurance		23,635
Benefits - Retirement		35,853
Deferred Compensation		-
Benefits - Other - Supplemental Pay		6,600
Car Allowance		-
Vehicle Provided by Government		-
Vehicle Rental		-
Cell Phone		-
Dues		-
Per Diem		-
Reimbursements		-
Travel		-
Registration Fees		-
Conference Travel		-
Housing		-
Unvouchered Expenses		-
Special Meals		-
Other		
	\$	174,838



Dennis E. James, CPA Lyle E. Lambert, CPA Paul M. Riggs, Jr., CPA J. Bryan Ehricht, CPA Megan E. Lynch, CPA B. Jacob Steib, CPA





Independent Auditor's Report on Internal Control over Financial Reporting and on Compliance and
Other Matters Based on an Audit of Financial Statements Performed in Accordance with

Government Auditing Standards

To the Members of the Board of Commissioners of Livingston Parish Fire Protection District No. 4 Walker, Louisiana

We have audited, in accordance with the auditing standards generally accepted in the United States of America and the standards applicable to financial audits contained in *Government Auditing Standards* issued by the Comptroller General of the United States, the financial statements of the governmental activities and the general fund of the Livingston Parish Fire Protection District No. 4 (the "District"), a component unit of the Livingston Parish Council, as of and for the year ended December 31, 2022, and the related notes to the financial statements, which collectively comprise the District's basic financial statements, and have issued our report thereon dated June 15, 2023.

Report on Internal Control over Financial Reporting

In planning and performing our audit of the financial statements, we considered the District's internal control over financial reporting (internal control) as a basis for designing audit procedures that are appropriate in the circumstances for the purpose of expressing our opinions on the financial statements, but not for the purpose of expressing an opinion on the effectiveness of the District's internal control. Accordingly, we do not express an opinion on the effectiveness of the District's internal control.

A deficiency in internal control exists when the design or operation of a control does not allow management or employees, in the normal course of performing their assigned functions, to prevent, or detect and correct, misstatements, on a timely basis. A material weakness is a deficiency, or a combination of deficiencies, in internal control, such that there is a reasonable possibility that a material misstatement of the entity's financial statements will not be prevented, or detected and corrected, on a timely basis. A significant deficiency is a deficiency, or a combination of deficiencies, in internal control that is less severe than a material weakness, yet important enough to merit attention by those charged with governance.

Our consideration of internal control was for the limited purpose described in the first paragraph of this section and was not designed to identify all deficiencies in internal control that might be material weaknesses or significant deficiencies. Given these limitations, during our audit we did not identify any deficiencies in internal control that we consider to be material weaknesses. However, material weaknesses may exist that have not been identified.

Report on Compliance and Other Matters

As part of obtaining reasonable assurance about whether the District's financial statements are free from material misstatement, we performed tests of its compliance with certain provisions of laws, regulations, contracts, and grant agreements, noncompliance with which could have a direct and material effect on the financial statements. However, providing an opinion on compliance with those provisions was not an objective of our audit, and accordingly, we do not express such an opinion. The results of our tests disclosed an instance of noncompliance or other matters that is

Livingston Parish Fire Protection District No. 4 June 15, 2023

required to be reported under *Government Auditing Standards* and which is described in the accompanying schedule of findings, recommendations, and responses as item 2022-001.

Livingston Parish Fire Protection District No. 4's Response to Findings

Government Auditing Standards requires the auditor to perform limited procedures on the District's response to the findings identified in our audit and described in the accompanying schedule of findings, recommendations, and responses and, accordingly, we express no opinion on the response.

Purpose of this Report

The purpose of this report is solely to describe the scope of our testing of internal control and compliance and the results of that testing, and not to provide an opinion on the effectiveness of the entity's internal control or on compliance. This report is an integral part of an audit performed in accordance with *Government Auditing Standards* in considering the entity's internal control and compliance. Accordingly, this communication is not suitable for any other purpose.

James, Kambert Riggs J & Associates

James Lambert Riggs & Associates, Inc. Hammond, Louisiana

June 15, 2023

Schedule of Findings, Recommendations, and Responses For the Year Ended December 31, 2022

We have audited, in accordance with auditing standards generally accepted in the United States of America, and the standards applicable to financial audits contained in Government Auditing Standards, issued by the Comptroller General of the United States, the financial statements of the governmental activities and the general fund of the Livingston Parish Fire Protection District No. 4 as of and for the year ended December 31, 2022, and the related notes to the financial statements, which collectively comprise the District's basic financial statements, and have issued our issued our report thereon dated June 15, 2023. Our audit of the basic financial statements resulted in an unmodified opinion.

Section I Summary of Auditor's Reports

	Internal Control:		
	Material Weakness	Yes	X No
	Significant Deficiencies	Yes	X No
	Compliance:		
	Compliance Material to the Financial Statements	X Yes	No
2.	Management Letter		
	Was a management letter issued?	Yes	X No
Sec	etion II Financial Statement Findings		
Sec	etion II Financial Statement Findings Internal Control over Finance	cial Reporting	
Sec	Internal Control over Finance	cial Reporting	
Sec		cial Reporting	
Sec	Internal Control over Finance None		
Sec	Internal Control over Finance		

Criteria:

The pertinent parts of the bond authorizing resolution and covenants and the manner in which the District may not have complied are as follows:

As of December 31, 2022, the District may not have complied with certain covenants contained in the

• Section 2.1(b) authorizes the bonds to be issued for the following purpose:

\$5,150,000 Revenue Bonds, Series 2022 authorizing resolution.

"(i) providing funds for the construction and improvement of fire protection facilities and acquisition of related equipment (the "**Project**"), and (ii) paying the costs of issuing the Bonds."

Schedule of Findings, Recommendations, and Responses For the Year Ended December 31, 2022

The proceeds of the sale of the \$5,150,000 Revenue Bonds, Series 2022 were placed into an existing checking / savings account with the fiscal agent. In November 2022 and December 2022, transfers were made out of this checking / savings account into the District's primary operating account and the District's payroll account to cover regular reoccurring expenditures. The amount of these transfers exceeded the balance in the checking / savings account prior to the October 28, 2022 closing date for the bonds. As a result, approximately \$285,891.27 of bond proceeds were transferred to the District's primary operating account and the District's payroll account to cover regular reoccurring expenditures, in possible violation of the bond covenants.

• Section 6.3(i) requires the District to establish and / or maintain the following:

"The Issuer shall establish a "Tax Revenue Fund" (the "Tax Revenue Fund") with the Fiscal Agent pursuant to this Bond Resolution, into which will be deposited Pledged Revenues, as received. Pledged Revenues are hereby declared to be a part of the Tax Revenue Fund and shall be promptly deposited by or on behalf of the Issuer with the Fiscal Agent in the Tax Revenue Fund..."

As of December 31, 2022, a separate Tax Revenue Fund had not yet been established to receive the proceeds of the 20-year, 15 mill ad valorem tax.

• Section 6.3(iii) requires the District to establish and / or maintain the following:

"The Issuer shall establish a "Project Fund" (the "Project Fund") to be held by the Fiscal Agent. The Project Fund shall be held in trust pursuant to this Bond Resolution and shall be used to receive the immediate transfer from the Paying Agent of the balance of the proceeds of the Bonds..."

The proceeds of the sale of the \$5,150,000 Revenue Bonds, Series 2022 were placed into an existing checking / savings account with the fiscal agent. This checking / savings account was used throughout calendar year 2022 to deposit the proceeds of the District's property tax revenues, user fee revenues, and state revenue sharing revenues. The proceeds of the sale of the \$5,150,000 Revenue Bonds, Series 2022 have not been segregated from other revenue sources of the District in possible violation of the bond covenants.

Cause:

The cause of this condition appears to be a lack of understanding of the bond resolution requirements by management.

Effect:

Failure to follow establish the required accounts could result in the District failing to comply with the requirements of the bond resolution as well as using restricted bond funds for purposes other than those authorized in the bond resolution.

Schedule of Findings, Recommendations, and Responses For the Year Ended December 31, 2022

Recommendation:

We recommend that the District move the proceeds of the \$5,150,000 Revenue Bonds, Series 2022 in to a separate "Project Fund" bank account. We also recommend that the District immediately reimburse the bond proceeds the total of \$285,891.27 out of other District funds.

Management's Response:

See management's response dated June 19, 2023.

Summary Schedule of Prior Audit Findings For the Year Ended December 31, 2022

Ref.#	Fiscal Year Findings Initially Occurred	Description of Findings	Corrective Action Taken
Internal Con	trol over Financial Reporting		
None			
Compliance a	and Other Matters		
None			

James T. Wascom Fire Chief Phone (225) 664-7123 Fax (225) 664-6660



9760 Florida Blvd Walker, Louisiana 70785

http://www.lpfpd4.com

June 19, 2023

James, Lambert, Riggs, & Associates, Inc 401 East Thomas Street Hammond, LA 70401

Re: Management Response - Revenue Bond Compliance

To Whom It May Concern:

Livingston Parish Fire Protection District 4 has been made aware in order to adhere to all Covenant Compliance associated with 2022-001-\$5,150,000 Revenue Bonds, Series 2022 that a separate "Tax Revenue Fund" and "Project Fund" is to be established with our Fiscal Agent. I, the Fire Chief of Livingston Parish Fire Protection District 4, will make it a priority the week of June 19, 2023 to have the following accounts established with our Fiscal Agent:

- Tax Refund Fund to which all proceeds of the District's 15 mill ad valorem tax will be deposited.
- Project Fund to which all fees associated with construction and improvements of fire
 protection facilities and acquisitions of related equipment as well as paying the cost of the
 issuance of the Bond will be dispersed from.

The Department will also use other funds to immediately reimburse the bond proceeds in the amount of \$285,891.27.

If you should have any further questions, please contact me at 225-664-7123.

Sincerely,

James T. Wascom

Fire Chief

Livingston Parish

Fire Protection District 4

emos T Woord

JTW/tk

Livingston Parish Fire Protection District No. 4
STATEWIDE AGREED UPON PROCEDURES ENGAGEMENT FOR THE YEAR ENDED DECEMBER 31, 2022

Dennis E. James, CPA Lyle E. Lambert, CPA Paul M. Riggs, Jr., CPA J. Bryan Ehricht, CPA Megan E. Lynch, CPA B. Jacob Steib, CPA





Independent Accountants' Report on Applying Agreed-Upon Procedures

Mr. James Wascom, Fire Chief and the Members of the Board of Commissioners of Livingston Parish Fire Protection District No. 4 Walker, Louisiana

Louisiana Legislative Auditor Baton Rouge, Louisiana

We have performed the procedures enumerated below on the control and compliance (C/C) areas identified in the Louisiana Legislative Auditor's (LLA's) Statewide Agreed-Upon Procedures (SAUPs) for the fiscal period January 1, 2022 through December 31, 2022. The Livingston Parish Fire Protection District No. 4 (the "District")'s management is responsible for those C/C areas identified in the SAUPs.

The District has agreed to and acknowledged that the procedures performed are appropriate to meet the intended purpose of the engagement, which is to perform specified procedures on the C/C areas identified in LLA's SAUPs for the fiscal period January 1, 2022 through December 31, 2022. Additionally, LLA has agreed to and acknowledged that the procedures performed are appropriate for its purposes. This report may not be suitable for any other purpose. The procedures performed may not address all the items of interest to a user of this report and may not meet the needs of all users of this report and, as such, users are responsible for determining whether the procedures performed are appropriate for their purposes.

The procedures and associated findings are detailed in Schedule "A."

We were engaged by the District to perform this agreed-upon procedures engagement and conducted our engagement in accordance with attestation standards established by the American Institute of Certified Public Accountants and applicable standards of *Government Auditing Standards*. We were not engaged to and did not conduct an examination or review engagement, the objective of which would be the expression of an opinion or conclusion, respectively, on those C/C areas identified in the SAUPs. Accordingly, we do not express such an opinion or conclusion. Had we performed additional procedures, other matters might have come to our attention that would have been reported to you.

We are required to be independent of the District and to meet our other ethical responsibilities, in accordance with the relevant ethical requirements related to our agreed-upon procedures engagement.

This report is intended solely to describe the scope of testing performed on those C/C areas identified in the SAUPs, and the result of that testing, and not to provide an opinion on control or compliance. Accordingly, this report is not suitable for any other purpose. Under Louisiana Revised Statute 24:513, this report is distributed by the LLA as a public document.

James, Kambert Riggs

James Lambert Riggs & Associates, Inc. Hammond, Louisiana

June 15, 2023

Written Policies and Procedures

- 1. Obtain and inspect the entity's written policies and procedures and observe whether they address each of the following categories and subcategories if applicable to public funds and the entity's operations:
 - a. Budgeting, including preparing, adopting, monitoring, and amending the budget.
 - Results: No exceptions were noted as a result for the above listed procedures.
 - b. **Purchasing**, including (1) how purchases are initiated; (2) how vendors are added to the vendor list; (3) the preparation and approval process of purchase requisitions and purchase orders; (4) controls to ensure compliance with the Public Bid Law; and (5) documentation required to be maintained for all bids and price quotes.
 - Results: No exceptions were noted as a result for the above listed procedures.
 - c. Disbursements, including processing, reviewing, and approving.
 - **Results:** No exceptions were noted as a result for the above listed procedures.
 - d. **Receipts / Collections**, including receiving, recording, and preparing deposits. Also, policies and procedures should include management's actions to determine the completeness of all collections for each type of revenue or agency fund additions (e.g., periodic confirmation with outside parties, reconciliation to utility billing after cutoff procedures, reconciliation of traffic ticket number sequences, agency fund forfeiture monies confirmation).
 - Results: No exceptions were noted as a result for the above listed procedures.
 - e. **Payroll/Personnel**, including (1) payroll processing, (2) reviewing and approving time and attendance records, including leave and overtime worked, and (3) approval process for employee rates of pay or approval and maintenance of pay rate schedules.
 - **Results:** No exceptions were noted as a result for the above listed procedures.
 - f. *Contracting*, including (1) types of services requiring written contracts, (2) standard terms and conditions, (3) legal review, (4) approval process, and (5) monitoring process.
 - **Results:** No exceptions were noted as a result for the above listed procedures.
 - g. *Travel and Expense Reimbursement*, including (1) allowable expenses, (2) dollar thresholds by category of expense, (3) documentation requirements, and (4) required approvers.
 - Results: No exceptions were noted as a result for the above listed procedures.
 - h. *Credit Cards (and debit cards, fuel cards, P-Cards, if applicable)*, including (1) how cards are to be controlled, (2) allowable business uses, (3) documentation requirements, (4) required approvers of statements, and (5) monitoring card usage (e.g., determining the reasonableness of fuel card purchases).
 - Results: No exceptions were noted as a result for the above listed procedures.

- i. *Ethics*, including (1) the prohibitions as defined in Louisiana Revised Statute (R.S.) 42:1111-1121, (2) actions to be taken if an ethics violation takes place, (3) system to monitor possible ethics violations, and (4) a requirement that documentation is maintained to demonstrate that all employees and officials were notified of any changes to the entity's ethics policy.
 - **Results:** No exceptions were noted as a result for the above listed procedures.
- j. *Debt Service*, including (1) debt issuance approval, (2) continuing disclosure / EMMA reporting requirements, (3) debt reserve requirements, and (4) debt service requirements.
 - **Results:** No exceptions were noted as a result for the above listed procedures.
- k. *Information Technology Disaster Recovery / Business Continuity*, including (1) identification of critical data and frequency of data backups, (2) storage of backups in a separate physical location isolated from the network, (3) periodic testing / verification that backups can be restored, (4) use of antivirus software on all systems, (5) timely application of all available system and software patches / updates, and (6) identification of personnel, processes, and tools needed to recover operations after a critical event.
 - **Results:** No exceptions were noted as a result for the above listed procedures.
- 1. **Prevention of Sexual Harassment**, including R.S. 42:342-344 requirements for (1) agency responsibilities and prohibitions, (2) annual employee training, and (3) annual reporting.
 - **Results:** No exceptions were noted as a result for the above listed procedures.

Board or Finance Committee

- 2. Obtain and inspect the board / finance committee minutes for the fiscal period, as well as the board's enabling legislation, charter, bylaws, or equivalent document in effect during the fiscal period, and:
 - a. Observe that the board / finance committee met with a quorum at least monthly, or on a frequency in accordance with the board's enabling legislation, charter, bylaws, or other equivalent document.
 - **Results:** No exceptions were noted as a result for the above listed procedures.
 - b. For those entities reporting on the governmental accounting model, observe whether the minutes referenced or included monthly budget-to-actual comparisons on the general fund, quarterly budget-to-actual, at a minimum, on proprietary funds, and semi-annual budget-to-actual, at a minimum, on all special revenue funds. Alternately, for those entities reporting on the not-for-profit accounting model, observe that the minutes referenced or included financial activity relating to public funds if those public funds comprised more than 10% of the entity's collections during the fiscal period.
 - **Results:** No exceptions were noted as a result for the above listed procedures.

- c. For governmental entities, obtain the prior year audit report and observe the unassigned fund balance in the general fund. If the general fund had a negative ending unassigned fund balance in the prior year audit report, observe that the minutes for at least one meeting during the fiscal period referenced or included a formal plan to eliminate the negative unassigned fund balance in the general fund.
 - **Results:** No exceptions were noted as a result for the above listed procedures.
- d. Observe whether the board/finance committee received written updates of the progress of resolving audit finding(s), according to management's corrective action plan at each meeting until the findings are considered fully resolved.
 - Results: No exceptions were noted as a result for the above listed procedures.

Bank Reconciliations

- 3. Obtain a listing of entity bank accounts for the fiscal period from management and management's representation that the listing is complete. Ask management to identify the entity's main operating account. Select the entity's main operating account and randomly select 4 additional accounts (or all accounts if less than 5). Randomly select one month from the fiscal period, obtain and inspect the corresponding bank statement and reconciliation for each selected account, and observe that:
 - a. Bank reconciliations include evidence that they were prepared within 2 months of the related statement closing date (e.g., initialed and dated or electronically logged);
 - **Results:** No exceptions were noted as a result for the above listed procedures.
 - Bank reconciliations include written evidence that a member of management or a board member who does not handle cash, post ledgers, or issue checks has reviewed each bank reconciliation (e.g., initialed and dated, electronically logged); and
 - **Results:** No exceptions were noted as a result for the above listed procedures.
 - c. Management has documentation reflecting it has researched reconciling items that have been outstanding for more than 12 months from the statement closing date, if applicable.
 - **Results:** No exceptions were noted as a result for the above listed procedures.

Collections (excluding electronic funds transfers)

4. Obtain a listing of deposit sites for the fiscal period where deposits for cash / checks / money orders (cash) are prepared and management's representation that the listing is complete. Randomly select 5 deposit sites (or all deposit sites if less than 5).

- 5. For each deposit site selected, obtain a listing of collection locations and management's representation that the listing is complete. Randomly select one collection location for each deposit site (i.e., 5 collection locations for 5 deposit sites), obtain and inspect written policies and procedures relating to employee job duties (if there are no written policies or procedures, then inquire of employees about their job duties) at each collection location, and observe that job duties are properly segregated at each collection location such that:
 - a. Employees responsible for cash collections do not share cash drawers / registers.
 - **Results:** No exceptions were noted as a result for the above listed procedures.
 - b. Each employee responsible for collecting cash is not responsible for preparing / making bank deposits, unless another employee / official is responsible for reconciling collection documentation (e.g., pre-numbered receipts) to the deposit.
 - Results: No exceptions were noted as a result for the above listed procedures.
 - c. Each employee responsible for collecting cash is not also responsible for posting collection entries to the general ledger or subsidiary ledgers, unless another employee / official is responsible for reconciling ledger postings to each other and to the deposit.
 - **Results:** No exceptions were noted as a result for the above listed procedures.
 - d. The employee(s) responsible for reconciling cash collections to the general ledger and / or subsidiary ledgers, by revenue source and / or agency fund additions, are not responsible for collecting cash, unless another employee / official verifies the reconciliation.
 - **Results:** No exceptions were noted as a result for the above listed procedures.
- 6. Obtain from management a copy of the bond or insurance policy for theft covering all employees who have access to cash. Observe that the bond or insurance policy for theft was in force during the fiscal period.
 - **Results:** No exceptions were noted as a result for the above listed procedures.
- 7. Randomly select two deposit dates for each of the 5 bank accounts selected for "Bank Reconciliations" procedure #3A (select the next deposit date chronologically if no deposits were made on the dates randomly selected and randomly select a deposit if multiple deposits are made on the same day). Alternately, the practitioner may use a source document other than bank statements when selecting the deposit dates for testing, such as a cash collection log, daily revenue report, receipt book, etc. Obtain supporting documentation for each of the 10 deposits and:
 - a. Observe that receipts are sequentially pre-numbered.
 - **Results:** No exceptions were noted as a result for the above listed procedures.
 - b. Trace sequentially pre-numbered receipts, system reports, and other related collection documentation to the deposit slip.
 - **Results:** No exceptions were noted as a result for the above listed procedures.

- c. Trace the deposit slip total to the actual deposit per the bank statement.
 - **Results:** No exceptions were noted as a result for the above listed procedures.
- d. Observe the deposit was made within one business day of receipt at the collection location (within one week if the depository is more than 10 miles from the collection location or the deposit is less than \$100 and the cash is stored securely in a locked safe or drawer).
 - **Results:** No exceptions were noted as a result for the above listed procedures.
- e. Trace the actual deposit per the bank statement to the general ledger.
 - **Results:** No exceptions were noted as a result for the above listed procedures.

Non-Payroll Disbursements (excluding card purchases, travel reimbursements, and petty cash purchases)

- 8. Obtain a listing of locations that process payments for the fiscal period and management's representation that the listing is complete. Randomly select 5 locations (or all locations if less than 5).
- 9. For each location selected under #8 above, obtain a listing of those employees involved with non-payroll purchasing and payment functions. Obtain written policies and procedures relating to employee job duties (if the agency has no written policies and procedures, then inquire of employees about their job duties), and observe that job duties are properly segregated such that:
 - At least two employees are involved in initiating a purchase request, approving a purchase, and placing an order
 or making the purchase.
 - **Results:** No exceptions were noted as a result for the above listed procedures.
 - b. At least two employees are involved in processing and approving payments to vendors.
 - **Results:** No exceptions were noted as a result for the above listed procedures.
 - c. The employee responsible for processing payments is prohibited from adding / modifying vendor files unless another employee is responsible for periodically reviewing changes to vendor files.
 - **Results:** No exceptions were noted as a result for the above listed procedures.
 - d. Either the employee / official responsible for signing checks mails the payment or gives the signed checks to an employee to mail who is not responsible for processing payments.
 - **Results:** No exceptions were noted as a result for the above listed procedures.

- e. Only employees / officials authorized to sign checks approve the electronic disbursement (release) of funds, whether through automated clearinghouse (ACH), electronic funds transfer (EFT), wire transfer, or some other electronic means.
 - **Results:** No exceptions were noted as a result for the above listed procedures.

[Note: Findings related to controls that constrain the legal authority of certain public officials (e.g., mayor of a Lawrason Act municipality) should not be reported.]

- 10. For each location selected under #8 above, obtain the entity's non-payroll disbursement transaction population (excluding cards and travel reimbursements) and obtain management's representation that the population is complete. Randomly select 5 disbursements for each location, obtain supporting documentation for each transaction, and:
 - a. Observe whether the disbursement, whether by paper or electronic means, matched the related original itemized invoice and supporting documentation indicates deliverables included on the invoice were received by the entity.
 - **Results:** No exceptions were noted as a result for the above listed procedures.
 - b. Observe whether the disbursement documentation included evidence (e.g., initial / date, electronic logging) of segregation of duties tested under #9, as applicable.
 - Results: No exceptions were noted as a result for the above listed procedures.
- 11. Using the entity's main operating account and the month selected in Bank Reconciliations procedure #3, randomly select 5 non-payroll-related electronic disbursements (or all electronic disbursements if less than 5) and observe that each electronic disbursement was (a) approved by only those persons authorized to disburse funds (e.g., sign checks) per the entity's policy, and (b) approved by the required number of authorized signers per the entity's policy. Note: If no electronic payments were made from the main operating account during the month selected the practitioner should select an alternative month and / or account for testing that does include electronic disbursements.
 - **Results:** No exceptions were noted as a result for the above listed procedures.

Credit Cards / Debit Cards / Fuel Cards / P-Cards

- 12. Obtain from management a listing of all active credit cards, bank debit cards, fuel cards, and purchase cards (cards) for the fiscal period, including the card numbers and the names of the persons who maintained possession of the cards. Obtain management's representation that the listing is complete.
 - **Results:** No exceptions were noted as a result for the above listed procedures.
- 13. Using the listing prepared by management, randomly select 5 cards (or all cards if less than 5) that were used during the fiscal period. Randomly select one monthly statement or combined statement for each card (for a debit card, randomly select one monthly bank statement). Obtain supporting documentation, and:
 - a. Observe whether there is evidence that the monthly statement or combined statement and supporting documentation (e.g., original receipts for credit / debit card purchases, exception reports for excessive fuel card usage) were reviewed and approved, in writing (or electronically approved), by someone other than the

authorized card holder (those instances requiring such approval that may constrain the legal authority of certain public officials, such as the mayor of a Lawrason Act municipality, should not be reported.

- **Results:** No exceptions were noted as a result for the above listed procedures.
- b. Observe that finance charges and late fees were not assessed on the selected statements.
 - **Results:** No exceptions were noted as a result for the above listed procedures.
- 14. Using the monthly statements or combined statements selected under #12 above, excluding fuel cards, randomly select 10 transactions (or all transactions if less than 10) from each statement, and obtain supporting documentation for the transactions (i.e., each card should have 10 transactions subject to testing). For each transaction, observe it is supported by (1) an original itemized receipt that identifies precisely what was purchased, (2) written documentation of the business / public purpose, and (3) documentation of the individuals participating in meals (for meal charges only). For missing receipts, the practitioner should describe the nature of the transaction and observe whether management had a compensating control to address missing receipts, such as a "missing receipt statement" that is subject to increased scrutiny.
 - **Results:** No exceptions were noted as a result for the above listed procedures.

Travel and Travel-Related Expense Reimbursements (excluding card transactions)

- 15. Obtain from management a listing of all travel and travel-related expense reimbursements during the fiscal period and management's representation that the listing or general ledger is complete. Randomly select 5 reimbursements and obtain the related expense reimbursement forms / prepaid expense documentation of each selected reimbursement, as well as the supporting documentation. For each of the 5 reimbursements selected:
 - a. If reimbursed using a per diem, observe the approved reimbursement rate is no more than those rates established either by the State of Louisiana or the U.S. General Services Administration (www.gsa.gov).
 - **Results:** No exceptions were noted as a result for the above listed procedures.
 - b. If reimbursed using actual costs, observe the reimbursement is supported by an original itemized receipt that identifies precisely what was purchased.
 - **Results:** No exceptions were noted as a result for the above listed procedures.
 - c. Observe each reimbursement is supported by documentation of the business / public purpose (for meal charges, observe that the documentation includes the names of those individuals participating) and other documentation required by Written Policies and Procedures procedure #1h.
 - **Results:** No exceptions were noted as a result for the above listed procedures.
 - d. Observe each reimbursement was reviewed and approved, in writing, by someone other than the person receiving reimbursement.
 - **Results:** No exceptions were noted as a result for the above listed procedures.

Contracts

- 16. Obtain from management a listing of all agreements / contracts for professional services, materials and supplies, leases, and construction activities that were initiated or renewed during the fiscal period. Alternately, the practitioner may use an equivalent selection source, such as an active vendor list. Obtain management's representation that the listing is complete. Randomly select 5 contracts (or all contracts if less than 5) from the listing, excluding the practitioner's contract, and:
 - a. Observe whether the contract was bid in accordance with the Louisiana Public Bid Law (e.g., solicited quotes or bids, advertised), if required by law.
 - **Results:** No exceptions were noted as a result for the above listed procedures.
 - b. Observe whether the contract was approved by the governing body / board, if required by policy or law (e.g., Lawrason Act, Home Rule Charter).
 - **Results:** No exceptions were noted as a result for the above listed procedures.
 - c. If the contract was amended (e.g., change order), observe that the original contract terms provided for such an amendment and that amendments were made in compliance with the contract terms (e.g., if approval is required for any amendment, the documented approval).
 - **Results:** No exceptions were noted as a result for the above listed procedures.
 - d. Randomly select one payment from the fiscal period for each of the 5 contracts, obtain the supporting invoice, agree the invoice to the contract terms, and observe the invoice and related payment agreed to the terms and conditions of the contract.
 - Results: No exceptions were noted as a result for the above listed procedures.

Payroll and Personnel

- 17. Obtain a listing of employees and officials employed during the fiscal period and management's representation that the listing is complete. Randomly select 5 employees or officials, obtain related paid salaries and personnel files, and agree paid salaries to authorized salaries / pay rates in the personnel files.
 - **Results:** No exceptions were noted as a result for the above listed procedures.
- 18. Randomly select one pay period during the fiscal period. For the 5 employees or officials selected under procedure #17 above, obtain attendance records and leave documentation for the pay period, and:
 - a. Observe that all selected employees or officials documented their daily attendance and leave (e.g., vacation, sick, compensatory).
 - **Results:** No exceptions were noted as a result for the above listed procedures.

- b. Observe whether supervisors approved the attendance and leave of the selected employees or officials.
 - **Results:** No exceptions were noted as a result for the above listed procedures.
- c. Observe that any leave accrued or taken during the pay period is reflected in the entity's cumulative leave records.
 - Results: No exceptions were noted as a result for the above listed procedures.
- d. Observe the rate paid to the employees or officials agree to the authorized salary / pay rate found within the personnel file.
 - **Results:** No exceptions were noted as a result for the above listed procedures.
- 19. Obtain a listing of those employees or officials that received termination payments during the fiscal period and management's representation that the list is complete. Randomly select two employees or officials and obtain related documentation of the hours and pay rates used in management's termination payment calculations, and the entity's policy on termination payments. Agree the hours to the employee or officials' cumulative leave records, agree the pay rates to the employee's or official's authorized pay rates in the employee's or official's personnel files, and agree the termination payment to entity policy.
 - **Results:** No employees or officials received termination payments during the fiscal period.
- 20. Obtain management's representation that employer and employee portions of third-party payroll related amounts (e.g., payroll taxes, retirement contributions, health insurance premiums, garnishments, workers' compensation premiums, etc.) have been paid, and any associated forms have been filed, by required deadlines.
 - **Results:** No exceptions were noted as a result for the above listed procedures.

Ethics

- 21. Using the 5 randomly selected employees / officials from "Payroll and Personnel" procedure #17 obtain ethics documentation from management, and:
 - a. Observe whether the documentation demonstrates that each employee / official completed one hour of ethics training during the calendar year as required by R.S. 42:1170.
 - **Results:** No exceptions were noted as a result for the above listed procedures.
 - b. Observe whether the entity maintains documentation which demonstrates each employee and official were notified of any changes to the entity's ethics policy during the fiscal period, as applicable.
 - Results: No exceptions were noted as a result for the above listed procedures.
- 22. Inquire and / or observe whether the agency has appointed an ethics designee as required by R.S. 42:1170.
 - **Results:** No exceptions were noted as a result for the above listed procedures.

Debt Service

- 23. Obtain a listing of bonds / notes and other debt instruments issued during the fiscal period and management's representation that the listing is complete. Select all debt instruments on the listing, obtain supporting documentation, and observe that State Bond Commission approval was obtained for each debt instrument issued as required by Article VII, Section 8 of the Louisiana Constitution.
 - **Results:** No exceptions were noted as a result for the above listed procedures.
- 24. Obtain a listing of bonds / notes outstanding at the end of the fiscal period and management's representation that the listing is complete. Randomly select one bond / note, inspect debt covenants, obtain supporting documentation for the reserve balance and payments, and agree actual reserve balances and payments to those required by debt covenants (including contingency funds, short-lived asset funds, or other funds required by the debt covenants).
 - **Results:** No exceptions were noted as a result for the above listed procedures.

Fraud Notice

- 25. Obtain a listing of misappropriations of public funds and assets during the fiscal period and management's representation that the listing is complete. Select all misappropriations on the listing, obtain supporting documentation, and observe that the entity reported the misappropriation(s) to the legislative auditor and the district attorney of the parish in which the entity is domiciled as required by R.S. 24:523.
 - **Results:** No exceptions were noted as a result for the above listed procedures.
- 26. Observe the entity has posted, on its premises and website, the notice required by R.S. 24:523.1 concerning the reporting of misappropriation, fraud, waste, or abuse of public funds.
 - **Results:** No exceptions were noted as a result for the above listed procedures.

Information Technology Disaster Recovery / Business Continuity

- 27. Perform the following procedures, verbally discuss the results with management, and report "We performed the procedure and discussed the results with management."
 - a. Obtain and inspect the entity's most recent documentation that it has backed up its critical data (if there is no written documentation, then inquire of personnel responsible for backing up critical data) and observe evidence that such backup (a) occurred within the past week, (b) was not stored on the government's local server or network, and (c) was encrypted.
 - **Results:** We performed the procedure and discussed the results with management.

- b. Obtain and inspect the entity's most recent documentation that it has tested / verified that its backups can be restored (if no written documentation, then inquire of personnel responsible for testing / verifying backup restoration) and observe evidence that the test / verification was successfully performed within the past 3 months.
 - **Results:** We performed the procedure and discussed the results with management.
- c. Obtain a listing of the entity's computers currently in use and their related locations, and management's representation that the listing is complete. Randomly select 5 computers and observe while management demonstrates that the selected computers have current and active antivirus software and that the operating system and accounting system software in use are currently supported by the vendor.
 - **Results:** We performed the procedure and discussed the results with management.
- 28. Randomly select 5 terminated employees (or all terminated employees if less than 5) using the list of terminated employees obtained in procedure #9C. Observe evidence that the selected terminated employees have been removed or disabled from the network.
 - a. **Results:** We performed the procedure and discussed the results with management.

Prevention of Sexual Harassment

- 29. Using the 5 randomly selected employees / officials from Payroll and Personnel procedure #17, obtain sexual harassment training documentation from management, and observe that the documentation demonstrates each employee / official completed at least one hour of sexual harassment training during the calendar year as required by R.S. 42:343.
 - **Results:** No exceptions were noted as a result for the above listed procedures.
- 30. Observe that the entity has posted its sexual harassment policy and complaint procedure on its website (or in a conspicuous location on the entity's premises if the entity does not have a website).
 - **Results:** No exceptions were noted as a result for the above listed procedures.
- 31. Obtain the entity's annual sexual harassment report for the current fiscal period, observe that the report was dated on or before February 1, and observe that the report includes the applicable requirements of R.S. 42:344:
 - a. Number and percentage of public servants in the agency who have completed the training requirements;
 - **Results:** No exceptions were noted as a result for the above listed procedures.
 - b. Number of sexual harassment complaints received by the agency;
 - **Results:** No exceptions were noted as a result for the above listed procedures.
 - c. Number of complaints which resulted in a finding that sexual harassment occurred;
 - **Results:** No exceptions were noted as a result for the above listed procedures.
 - d. Number of complaints in which the finding of sexual harassment resulted in discipline or corrective action; and

- Results: No exceptions were noted as a result for the above listed procedures.
- e. Amount of time it took to resolve each complaint.
 - Results: No exceptions were noted as a result for the above listed procedures.